



# **School Performance Fact Sheet** Calendar Years 2022 & 2023

**Educational Program:** Bachelor of Science in Nursing Program Lengths: 36 months

## **On-Time Completion Rates (Graduation Rates)**

Includes data for the two calendar years prior to reporting.

Calendar Year	Number of Students Who Began the Program	Students Available for Graduation	Number of On- Time Graduates	On-Time Completion Rate
2022	59	59	47	80%
2023	75	75	54	72%

,	- 1		
Student's Initials:	Date:		
Initial only after you have had suffic	ient time to read and ur	nderstand the informa	tion.

# Students Completing Within 150% of the Published Program Length

Calendar	Number of Students	Students Available	150% Graduates	150% Completion	
Year	Who Began the Program	for Graduation		Rate	
2022	59	59	51	86%	
2023	75	75	61	81%	

Student's Initials:	Date:
Initial only after you have had suffic	ient time to read and understand the information

# Job Placement Rates (includes data for the two calendar years prior to reporting)

Calendar Year	Number of Students Who Began the Program	Number of Graduates	Graduates Available for Employment	Graduates Employed in the Field	Placement Rate % Employed in the Field
2022	59	51	51	0	0%
2023	75	61	61	0	0%

The following information is available upon request from the Career Services Department or Campus Director: a list of the employment positions determined to be within this program's field of study, and used to calculate job placement rates.



## Gainfully Employed Categories (includes data for the two calendar years prior to reporting)

# **Part-Time vs. Full-Time Employment**

Calendar Year	Graduate Employed in the Field 20-29 Hours Per Week	Graduates Employed in the Field at Least 30 Hours Per Week	Total Graduates Employed in the Field
2022	0	0	0
2023	0	0	0

# **Single Position vs. Concurrent Aggregated Position**

Calendar Year	Graduates Employed in the Field in a Single Position	Graduates Employed in the Field in Concurrent Aggregated Positions	Total Graduates Employed in the Field
2022	0	0	0
2023	0	0	0

## **Self-Employed / Freelance Position**

Calendar Year	Graduates Employed who are Self Employed or Working Freelance	Total Graduates Employed in the Field
2022	0	0
2023	0	0

# **Institution Employment**

Calendar Year	Graduates Employed in the Field who are Employed by the Institution, an Employer Owned by the Institution, or an Employer who Shares Ownership with the Institution	Total Graduates Employed in the Field
2022	0	0
2023	0	0

Student's Initials:	Date:	
_	 	_

Initial only after you have had sufficient time to read and understand the information



Student's Initials: \_\_\_\_\_

# <u>License Examination Pass Rates (includes data for the two calendar year prior to reporting)</u>

Calendar Year	Number of Graduates in Calendar Year	Number of Graduates Taking Exam	Number Who Passed First Available Exam	Number Who Failed First Available Exam	Pass Rate
2022	51	52	49	3	94%
2023	61	62	60	2	97%

Licensure examination passage data is not available from the state agency administering the examination. We are unable to collect data from 0 graduates.

are unable t	to collect data fro	om 0 graduates.						
Student's Ir	nitials:	Date:						
Initial only	after you have h	ad sufficient tim	e to read a	and unders	stand the in	formation.		
alary and	Wage Informa	tion <i>(includes</i>	data for	the two	calendar v	ears prior	to reportina	)
2101 y 01101							10 10 p 0 1 1 1 1 1 1 1 1 1 1 1 1 1 1 1	L
Calendar	Graduates	Graduates	\$85,001	\$90,001	\$95,001	\$100,001	No Salary	
Year	Available for Employment	Employed in Field	\$90,000	- \$95,000	- \$100,000	+	Information Reported	
2022	51	0	0	0	1	0	0	
2023	61	0	0	0	0	0	0	
A list of sources used to substantiate salary disclosures is available from the school. This information can be obtained upon request from the Career Services Department or Campus Director.  Student's Initials: Date:  nitial only after you have had sufficient time to read and understand the information.								
		Cost o	of Educati	ion Progr	am			
					<u></u>			
_	es for the progra if the program is			on-time in	2022: \$143	3,392.50. Ad	ditional charge	s may
_	es for the progra if the program is			on-time in	2023: \$143	3,502.50. Ac	lditional charge	es may

Date: \_\_\_\_\_

Initial only after you have had sufficient time to read and understand the information.



#### **Federal Student Loan Debt**

Calendar Years	Most recent three year cohort default rate, as reported by the United State Department of Education <sup>1</sup>	The average amount of federal student loan debt of 2022/2023 graduates who took out federal student loans at this institution	The percentage of graduates in 2022/2023 who took out federal student loans to pay for this program	The percentage of enrolled students in 2022/2023 receiving federal student loans to pay for this program
2022	0%	\$28,930	88%	86%
2023	0%	\$37,531	97%	96%

<sup>1</sup>The percentage of students who defaulted on their federal student loans is called the Cohort Default Rate (CDR). It shows the percentage of this school's students who were more than 270 days (9 months) behind on their federal student loans within three years of when the first payment was due. This is the most recent CDR reported by the U.S. Department of Education for the OPEID of this institution.

This fact sheet is filed with the Bureau for Private Postsecondary Education. Regardless of any information you may have relating to completion rates, placement rates, starting salaries, or license exam passage rates, this fact sheet contains the information as calculated pursuant to state law.

Any questions a student may have regarding this fact sheet that have not been satisfactorily answered by the institution may be directed to the Bureau for Private Postsecondary Education at 1747 N. Market Blvd. Ste 225 Sacramento, CA 95834 or P.O. Box 980818, West Sacramento, CA 95798-0818, www.bppe.ca.gov, toll-free phone number (888) 370-7589 or fax (916) 263-1897.

Student Name – Print		
Student Signature	Date	
School Official	 Date	





#### **Definitions:**

- "Number of Students Who Began the Program" means the number of students who began a program who were scheduled to complete the program within 100% of the published program length within the reporting calendar year and excludes all students who cancelled during the cancellation period.
- "Students Available for Graduation" is the number of students who began the program minus the number of students who have died, been incarcerated, or been called to active military duty.
- "Number of On-time Graduates" is the number of students who completed the program within 100% of the published program length within the reporting calendar year.
- "On-time Completion Rate" is the number of on-time graduates divided by the number of students available for graduation.
- "150% Graduates" is the number of students who completed the program within 150% of the program length (includes on-time graduates).
- "150% Completion Rate" is the number of students who completed the program in the reported calendar year within 150% of the published program length, including on-time graduates, divided by the number of students available for graduation.
- "Graduates Available for Employment" means the number of graduates minus the number of graduates unavailable for employment.
- "Graduates Unavailable for Employment" means the graduates who, after graduation, die, become incarcerated, are called to active military duty, are international students that leave the United States or do not have a visa allowing employment in the United States, or are continuing their education in an accredited or bureau-approved postsecondary institution.
- "Graduates Employed in the Field" means graduates who beginning within six months after a student
  completes the applicable educational program are gainfully employed, whose employment has been
  reported, and for whom the institution has documented verification of employment. For occupations for
  which the state requires passing an examination, the six months period begins after the announcement of
  the examination results for the first examination available after a student completes an applicable
  educational program.
- "Placement Rate Employed in the Field" is calculated by dividing the number of graduates gainfully employed in the field by the number of graduates available for employment.
- "Number of Graduates Taking Exam" is the number of graduates who took the first available exam in the reported calendar year.
- "First Available Exam Date" is the date for the first available exam after a student completed a program.
- "Passage Rate" is calculated by dividing the number of graduates who passed the exam by the number of graduates who took the reported licensing exam.
- "Number Who Passed First Available Exam" is the number of graduates who took and passed the first available licensing exam after completing the program.
- "Salary" is as reported by graduate or graduate's employer.
- "No Salary Information Reported" is the number of graduates for whom, after making reasonable attempts, the school was not able to obtain salary information.



#### STUDENT'S RIGHT TO CANCEL

- 1. The student has the right to cancel and obtain a refund of charges paid (as described in the Refund Policy section) through attendance at the first class session, or by 11:59PST on the seventh (7th) day after enrollment, whichever is later.
- 2. "Enrollment" as stated in No. 1 above is defined as the execution of an enrollment agreement signed by all required parties.
- 3. To provide all students in the same class with equal time to cancel after beginning the educational program, the College extends the cancellation period and requires that students exercise the right to cancel by 11:59PST on the seventh (7th) calendar day after their scheduled program start date.
- 4. Students may withdraw from the School at any time after the cancellation period and may receive a pro rata refund as described in the Refund Policy section.
- 5. Cancellation shall occur when the student provides notice of cancellation at the address of their respective campus. This can be communicated by mail, email or hand delivery.
- 6. A cancellation notice, if sent by mail, is effective when deposited in the mail properly addressed with proper postage.
- 7. A cancellation notice need not take any particular form and, however expressed, it is effective if it shows that the student no longer wishes to be bound by the Enrollment Agreement.
- 8. Upon cancellation, if the student has received Federal Student Financial Aid funds, the student is entitled to a refund of monies not paid from Federal Student Financial Aid program funds.



# School Performance Fact Sheet Calendar Years 2022 & 2023

**Educational Program:** Medical Assisting **Program Length:** 9 months

# **On-Time Completion Rates (Graduation Rates)**

Includes data for the two calendar years prior to reporting.

Calendar Year	Number of Students Who Began the Program	Students Available for Graduation	Number of On- Time Graduates	On-Time Completion Rate
2022	46	46	21	46%
2023	44	44	18	41%

Student's Initials:	Date:	<del></del>
Initial only after you have h	nad sufficient time to read	and understand the information.

## Students Completing Within 150% of the Published Program Length

Calendar	Number of Students	Students Available	150% Graduates	150% Completion
Year	Who Began the Program	for Graduation		Rate
2022	46	46	28	61%
2023	44	44	22	50%

Student's Initials:	Date:	
Initial only after y	ou have had sufficient time to read and understand the information	۱.

# Job Placement Rates (includes data for the two calendar years prior to reporting)

Calendar Year	Number of Students Who Began the Program	Number of Graduates	Graduates Available for Employment	Graduates Employed in the Field	Placement Rate % Employed in the Field
2022	46	31	28	0	0%
2023	44	23	23	0	0%

The following information is available upon request from the Career Services Department or Campus Director: a list of the employment positions determined to be within this program's field of study, and used to calculate job placement rates.



# Gainfully Employed Categories (includes data for the two calendar years prior to reporting)

## **Part-Time vs. Full-Time Employment**

Calendar Year	Graduate Employed in the Field 20-29 Hours Per Week	Graduates Employed in the Field at Least 30 Hours Per Week	Total Graduates Employed in the Field
2022	0	0	0
2023	0	0	0

## **Single Position vs. Concurrent Aggregated Position**

Calendar Year	Graduates Employed in the Field in a Single Position	Graduates Employed in the Field in Concurrent Aggregated Positions	Total Graduates Employed in the Field
2022	0	0	0
2023	0	0	0

# **Self-Employed / Freelance Position**

Calendar Year	Graduates Employed who are Self Employed or Working Freelance	Total Graduates Employed in the Field
2022	0	0
2023	0	0

# **Institution Employment**

Calendar Year	Graduates Employed in the Field who are Employed by the Institution, an Employer Owned by the Institution, or an Employer who Shares Ownership with the Institution	Total Graduates Employed in the Field
2022	0	0
2023	0	0

Student's Initials:	Date:	
	 _	

Initial only after you have had sufficient time to read and understand the information



### License Examination Pass Rates (includes data for the two calendar year prior to reporting)

Calendar Year	Number of Graduates in Calendar Year	Number of Graduates Taking Exam	Number Who Passed First Available Exam	Number Who Failed First Available Exam	Pass Rate
2022	**	**	**	**	**
2023	**	**	**	**	**

Student's Initials: \_\_\_\_\_ Date: \_\_\_\_\_
Initial only after you have had sufficient time to read and understand the information.

\*\*This program does not lead to employment requiring licensure.

## Salary and Wage Information (includes data for the two calendar years prior to reporting)

Calendar Year	Graduates Available for Employment	Graduates Employed in Field	\$25,001 - \$30,000	\$30,001 - \$35,000	\$35,001 - \$40,000	No Salary Information Reported
2022	28	0	0	0	0	0
2023	23	0	0	0	0	0

	te salary disclosures is available from the school. This information can be reer Services Department or Campus Director.
Student's Initials:	Date:

Initial only after you have had sufficient time to read and understand the information.

# **Cost of Education Program**

Total charges for the program for students completing on-time in 2022: \$13,360.50. Additional charges may be incurred if the program is not completed on-time.

Total charges for the program for students completing on-time in 2023: \$13,334.50. Additional charges may be incurred if the program is not completed on-time.

Student's Initials:	Date:

Initial only after you have had sufficient time to read and understand the information.





#### **Federal Student Loan Debt**

Calendar	Most recent	The average amount	The percentage	The percentage of
Year	three year cohort	of federal student	of graduates in	enrolled students
	default rate, as	loan debt of	2022/2023 who	in 2022/2023
	reported by the	2022/2023 graduates	took out federal	receiving federal
	United State	who took out federal	student loans to	student loans to
	Department of	student loans at this	pay for this	pay for this
	Education <sup>1</sup>	institution	program	program
2022	0%	\$6,197	94%	80%
2023	0%	\$6,550	96%	59%

<sup>1</sup>The percentage of students who defaulted on their federal student loans is called the Cohort Default Rate (CDR). It shows the percentage of this school's students who were more than 270 days (9 months) behind on their federal student loans within three years of when the first payment was due. This is the most recent CDR reported by the U.S. Department of Education for the OPEID of this institution.

This fact sheet is filed with the Bureau for Private Postsecondary Education. Regardless of any information you may have relating to completion rates, placement rates, starting salaries, or license exam passage rates, this fact sheet contains the information as calculated pursuant to state law.

Any questions a student may have regarding this fact sheet that have not been satisfactorily answered by the institution may be directed to the Bureau for Private Postsecondary Education at 1747 N. Market Blvd. Ste 225 Sacramento, CA 95834 or P.O. Box 980818, West Sacramento, CA 95798-0818, www.bppe.ca.gov, toll-free phone number (888) 370-7589 or fax (916) 263-1897.

Student Name – Print	_	
Student Signature	Date	
School Official	 Date	





## **Definitions:**

- "Number of Students Who Began the Program" means the number of students who began a program who were scheduled to complete the program within 100% of the published program length within the reporting calendar year and excludes all students who cancelled during the cancellation period.
- "Students Available for Graduation" is the number of students who began the program minus the number of students who have died, been incarcerated, or been called to active military duty.
- "Number of On-time Graduates" is the number of students who completed the program within 100% of the published program length within the reporting calendar year.
- "On-time Completion Rate" is the number of on-time graduates divided by the number of students available for graduation.
- "150% Graduates" is the number of students who completed the program within 150% of the program length (includes on-time graduates).
- "150% Completion Rate" is the number of students who completed the program in the reported calendar year within 150% of the published program length, including on-time graduates, divided by the number of students available for graduation.
- "Graduates Available for Employment" means the number of graduates minus the number of graduates unavailable for employment.
- "Graduates Unavailable for Employment" means the graduates who, after graduation, die, become incarcerated, are called to active military duty, are international students that leave the United States or do not have a visa allowing employment in the United States, or are continuing their education in an accredited or bureau-approved postsecondary institution.
- "Graduates Employed in the Field" means graduates who beginning within six months after a student
  completes the applicable educational program are gainfully employed, whose employment has been
  reported, and for whom the institution has documented verification of employment. For occupations for
  which the state requires passing an examination, the six months period begins after the announcement of
  the examination results for the first examination available after a student completes an applicable
  educational program.
- "Placement Rate Employed in the Field" is calculated by dividing the number of graduates gainfully employed in the field by the number of graduates available for employment.
- "Number of Graduates Taking Exam" is the number of graduates who took the first available exam in the reported calendar year.
- "First Available Exam Date" is the date for the first available exam after a student completed a program.
- "Passage Rate" is calculated by dividing the number of graduates who passed the exam by the number of graduates who took the reported licensing exam.
- "Number Who Passed First Available Exam" is the number of graduates who took and passed the first available licensing exam after completing the program.
- "Salary" is as reported by graduate or graduate's employer.
- "No Salary Information Reported" is the number of graduates for whom, after making reasonable attempts, the school was not able to obtain salary information.





#### STUDENT'S RIGHT TO CANCEL

- 1. The student has the right to cancel and obtain a refund of charges paid (as described in the Refund Policy section) through attendance at the first-class session, or by 11:59PST on the seventh (7th) day after enrollment, whichever is later.
- 2. "Enrollment" as stated in No. 1 above is defined as the execution of an enrollment agreement signed by all required parties.
- 3. To provide all students in the same class with equal time to cancel after beginning the educational program, the College extends the cancellation period and requires that students exercise the right to cancel by 11:59PST on the seventh (7th) calendar day after their scheduled program start date.
- 4. Students may withdraw from the School at any time after the cancellation period and may receive a pro rata refund as described in the Refund Policy section.
- 5. Cancellation shall occur when the student provides notice of cancellation at the address of their respective campus. This can be communicated by mail, email or hand delivery.
- 6. A cancellation notice, if sent by mail, is effective when deposited in the mail properly addressed with proper postage.
- 7. A cancellation notice need not take any particular form and, however expressed, it is effective if it shows that the student no longer wishes to be bound by the Enrollment Agreement.
- 8. Upon cancellation, if the student has received Federal Student Financial Aid funds, the student is entitled to a refund of monies not paid from Federal Student Financial Aid program funds.





# School Performance Fact Sheet Calendar Years 2022 & 2023

**Educational Program:** Vocational Nursing **Program Lengths:** 1620 Hours

# **On-Time Completion Rates (Graduation Rates)**

Includes data for the two calendar years prior to reporting.

Calendar Year	Number of Students Who Began the Program	Students Available for Graduation	Number of On- Time Graduates	On-Time Completion Rate
2022	161	161	108	67%
2023	222	222	163	73%

Student's Initials:	Date:	
Initial only after you ha	we had sufficient time to read:	and understand the information

### Students Completing Within 150% of the Published Program Length

Calendar	Number of Students	Students Available	150% Graduates	150% Completion
Year	Who Began the Program	for Graduation		Rate
2022	161	161	115	71%
2023	222	222	179	81%

Student's Initials:	Date:	<del></del>
Initial only after you	have had sufficient time to read a	nd understand the information.

# Job Placement Rates (includes data for the two calendar years prior to reporting)

Calendar Year	Number of Students Who Began the Program	Number of Graduates	Graduates Available for Employment	Graduates Employed in the Field	Placement Rate % Employed in the Field
2022	161	115	114	0	0%
2023	222	184	182	0	0%

The following information is available upon request from the Career Services Department or Campus Director: a list of the employment positions determined to be within this program's field of study, and used to calculate job placement rates.



## Gainfully Employed Categories (includes data for the two calendar years prior to reporting)

# **Part-Time vs. Full-Time Employment**

Calendar Year	Graduate Employed in the Field 20-29 Hours Per Week	Graduates Employed in the Field at Least 30 Hours Per Week	Total Graduates Employed in the Field
2022	0	0	0
2023	0	0	0

# **Single Position vs. Concurrent Aggregated Position**

Calendar Year	Graduates Employed in the Field in a Single Position	Graduates Employed in the Field in Concurrent Aggregated Positions	Total Graduates Employed in the Field
2022	0	0	0
2023	0	0	0

# **Self-Employed / Freelance Position**

Calendar Year	Graduates Employed who are Self Employed or Working Freelance	Total Graduates Employed in the Field
2022	0	0
2023	0	0

# **Institution Employment**

Calendar	Graduates Employed in the Field who are Employed by the	Total Graduates
Year	Institution, an Employer Owned by the Institution, or an	Employed in the
	Employer who Shares Ownership with the Institution	Field
2022	0	0
2023	0	0

Student's Initials	:: Date:	
Initial only after	you have had sufficient time to read and understand the in	formation



# <u>License Examination Pass Rates (includes data for the two calendar year prior to reporting)</u>

Calendar Year	Number of Graduates in Calendar Year	Number of Graduates Taking Exam	Number Who Passed First Available Exam	Number Who Failed First Available Exam	Pass Rate
2022	115	113	101	12	89%
2023	184	179	159	20	89%

Licensure examination passage data is not available from the state agency administering the examination. We are unable to collect data from 5 graduates.

Student's In	itials:	Date:						
Initial only after you have had sufficient time to read and understand the information.								
	344						• •	
Salary and	Wage Informa	tion ( <i>includ</i>	<u>es aata j</u>	<u>or tne tw</u>	<u>o caienaa</u>	r years pri	ior to reporti	<u>ng)</u>
Calendar	Graduates	Graduates	\$85,001	\$90,001	\$95,001	\$100,001	No Salary	
Year	Available for	Employed	-	-	-	-	Information	
	Employment	in Field	\$90,000		\$100,000		Reported	
2022	114	0	0	0	0	0	0	
2023	182	0	0	0	0	0	0	
	ces used to substa on request from tl	•					information ca	iii be
Student's In	itials:	Date:						
Initial only a	fter you have had	l sufficient tir	me to read	and under	stand the i	nformation.	•	
Cost of Edu	ucation Progran	<u>n</u>						
Total charges for the program for students completing on-time in 2022: \$35,758.00. Additional charges may be incurred if the program is not completed on-time.								
Total charges for the program for students completing on-time in 2023: \$37,604.00. Additional charges may be incurred if the program is not completed on-time.								
Student's In	Student's Initials: Date:							
Initial only after you have had sufficient time to read and understand the information.								



#### **Federal Student Loan Debt**

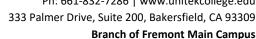
Calendar	Most recent three	The average amount	The percentage of	The percentage of
Year	year cohort default	of federal student loan	graduates in	enrolled students in
	rate, as reported by	debt of 2022/2023	2022/2023 who took	2022/2023 receiving
	the United State	graduates who took	out federal student	federal student
	Department of	out federal student	loans to pay for this	loans to pay for this
	Education <sup>1</sup>	loans at this institution	program	program
2022	0%	\$16,052	96%	89%
2023	0%	\$13,917	85%	80%

<sup>1</sup>The percentage of students who defaulted on their federal student loans is called the Cohort Default Rate (CDR). It shows the percentage of this school's students who were more than 270 days (9 months) behind on their federal student loans within three years of when the first payment was due. This is the most recent CDR reported by the U.S. Department of Education for the OPEID of this institution.

This fact sheet is filed with the Bureau for Private Postsecondary Education. Regardless of any information you may have relating to completion rates, placement rates, starting salaries, or license exam passage rates, this fact sheet contains the information as calculated pursuant to state law.

Any questions a student may have regarding this fact sheet that have not been satisfactorily answered by the institution may be directed to the Bureau for Private Postsecondary Education at 1747 N. Market Blvd. Ste 225 Sacramento, CA 95834 or P.O. Box 980818, West Sacramento, CA 95798-0818, www.bppe.ca.gov, toll-free phone number (888) 370-7589 or fax (916) 263-1897.

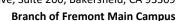
Student Name – Print	_	
Student Signature		
School Official		





#### **Definitions:**

- "Number of Students Who Began the Program" means the number of students who began a program who were scheduled to complete the program within 100% of the published program length within the reporting calendar year and excludes all students who cancelled during the cancellation period.
- "Students Available for Graduation" is the number of students who began the program minus the number of students who have died, been incarcerated, or been called to active military duty.
- "Number of On-time Graduates" is the number of students who completed the program within 100% of the published program length within the reporting calendar year.
- "On-time Completion Rate" is the number of on-time graduates divided by the number of students available for graduation.
- "150% Graduates" is the number of students who completed the program within 150% of the program length (includes on-time graduates).
- "150% Completion Rate" is the number of students who completed the program in the reported calendar year within 150% of the published program length, including on-time graduates, divided by the number of students available for graduation.
- "Graduates Available for Employment" means the number of graduates minus the number of graduates unavailable for employment.
- "Graduates Unavailable for Employment" means the graduates who, after graduation, die, become incarcerated, are called to active military duty, are international students that leave the United States or do not have a visa allowing employment in the United States, or are continuing their education in an accredited or bureau-approved postsecondary institution.
- "Graduates Employed in the Field" means graduates who beginning within six months after a student completes the applicable educational program are gainfully employed, whose employment has been reported, and for whom the institution has documented verification of employment. For occupations for which the state requires passing an examination, the six months period begins after the announcement of the examination results for the first examination available after a student completes an applicable educational program.
- "Placement Rate Employed in the Field" is calculated by dividing the number of graduates gainfully employed in the field by the number of graduates available for employment.
- "Number of Graduates Taking Exam" is the number of graduates who took the first available exam in the reported calendar year.
- "First Available Exam Date" is the date for the first available exam after a student completed a program.
- "Passage Rate" is calculated by dividing the number of graduates who passed the exam by the number of graduates who took the reported licensing exam.
- "Number Who Passed First Available Exam" is the number of graduates who took and passed the first available licensing exam after completing the program.
- "Salary" is as reported by graduate or graduate's employer.
- "No Salary Information Reported" is the number of graduates for whom, after making reasonable attempts, the school was not able to obtain salary information.





#### STUDENT'S RIGHT TO CANCEL

- 1. The student has the right to cancel and obtain a refund of charges paid (as described in the Refund Policy section) through attendance at the first class session, or by 11:59PST on the seventh (7th) day after enrollment, whichever is later.
- 2. "Enrollment" as stated in No. 1 above is defined as the execution of an enrollment agreement signed by all required parties.
- 3. To provide all students in the same class with equal time to cancel after beginning the educational program, the College extends the cancellation period and requires that students exercise the right to cancel by by 11:59PST on the seventh (7th) calendar day after their scheduled program start date.
- 4. Students may withdraw from the School at any time after the cancellation period and may receive a pro rata refund as described in the Refund Policy section.
- 5. Cancellation shall occur when the student provides notice of cancellation at the address of their respective campus. This can be communicated by mail, email or hand delivery.
- 6. A cancellation notice, if sent by mail, is effective when deposited in the mail properly addressed with proper postage.
- 7. A cancellation notice need not take any particular form and, however expressed, it is effective if it shows that the student no longer wishes to be bound by the Enrollment Agreement.
- 8. Upon cancellation, if the student has received Federal Student Financial Aid funds, the student is entitled to a refund of monies not paid from Federal Student Financial Aid program funds.



# School Performance Fact Sheet Calendar Years 2022 & 2023

**Educational Program:** Vocational Nursing Prerequisite Course **Program Length:** 1 month

# **On-Time Completion Rates (Graduation Rates)**

Includes data for the two calendar years prior to reporting.

Calendar Year	Number of Students Who Began the Program	Students Available for Graduation	Number of On- Time Graduates	On-Time Completion Rate
2022	276	273	226	82%
2023	272	272	207	76%

Student's Initials:	Date:	<del></del>
Initial only after you have h	nad sufficient time to read	and understand the information.

## Students Completing Within 150% of the Published Program Length

Calendar	Number of Students	Students Available	150% Graduates	150% Completion
Year	Who Began the Program	for Graduation		Rate
2022	276	276	58	21%
2023	272	272	0	0%

Student's Initials:	Date:
Initial only after you	nave had sufficient time to read and understand the information.

# Job Placement Rates (includes data for the two calendar years prior to reporting)

Calendar Year	Number of Students Who Began the Program	Number of Graduates	Graduates Available for Employment	Graduates Employed in the Field	Placement Rate % Employed in the Field
2022	276	228	228	0	0
2023	272	207	207	0	0

As an avocational course required for admission to the Vocational Nursing program, this course does not lead to employment. The following information is available upon request from the Career Services Department or Campus Director: a list of the employment positions determined to be within this program's field of study, and used to calculate job placement rates.



# Gainfully Employed Categories (includes data for the two calendar years prior to reporting)

# **Part-Time vs. Full-Time Employment**

Calendar Year	Graduate Employed in the Field 20-29 Hours Per Week	Graduates Employed in the Field at Least 30 Hours Per Week	Total Graduates Employed in the Field
2022	0	0	0
2023	0	0	0

# **Single Position vs. Concurrent Aggregated Position**

Calendar Year	Graduates Employed in the Field in a Single Position	Graduates Employed in the Field in Concurrent Aggregated Positions	Total Graduates Employed in the Field
2022	0	0	0
2023	0	0	0

# **Self-Employed / Freelance Position**

Calendar	Graduates Employed who are Self Employed	Total Graduates Employed in the
Year	or Working Freelance	Field
2022	0	0
2023	0	0

# **Institution Employment**

Calendar	Graduates Employed in the Field who are Employed by the	Total Graduates
Year	Institution, an Employer Owned by the Institution, or an Employer who Shares Ownership with the Institution	Employed in the Field
2022	0	0
2023	0	0

Student's Initials:	Date:	<del></del>
Initial only after you h	save had sufficient time to rea	d and understand the information



# License Examination Pass Rates (includes data for the two calendar year prior to reporting)

Calendar Year	Number of Graduates in Calendar Year	Number of Graduates Taking Exam	Number Who Passed First Available Exam	Number Who Failed First Available Exam	Pass Rate
2022	**	**	**	**	**
2023	**	**	**	**	**

				**		**	**
2023	**	**		**		**	**
	am does not lead						
	fter you have ha				tand the ir	nformation	ı <b>.</b>
lary and \	Nage Informat	tion <i>(includes</i>	data for	the two	calendar	vears nri	or to reporting)
Calendar	Graduates	Graduates	\$20,001	\$25,001	\$30,001	\$35,001	No Salary
Year	Available for	Employed in	-	-	-	-	Information
Teal	Employment	Field	\$25,000	\$30,000	\$35,000	\$45,000	Reported
2022	212	0	0	0	0	0	0
2023	212	0	0	0	0	0	0
o employmention	ent. A list of sour can be obtained	ces used to sub upon request fr	stantiate sa om the Ca	alary disclo reer Servic	sures is av	ailable fror	s course does not n the school. This npus Director.
employmenformation	ent. A list of sour	ces used to sub upon request fr Date:	stantiate same of the ca	alary disclo reer Servic	sures is av es Departn	ailable fror nent or Car	n the school. This npus Director.
o employmonformation	ent. A list of sour can be obtained	ces used to sub upon request fr Date: ad sufficient tim	stantiate some the Ca	alary disclo reer Servic	sures is av es Departn tand the in	ailable fror nent or Car	n the school. This npus Director.
o employmenformation  Student's In  Initial only a	ent. A list of sour can be obtained itials:	ces used to sub upon request from Date: does not continue to the continue	stantiate some the Ca	alary discloreer Service	sures is av es Departn tand the in	ailable fror nent or Car nformation	n the school. This npus Director.
o employmenformation  Student's In  Initial only a  Total charge  Incurred if the  Total charge	ent. A list of sour can be obtained itials:  Ifter you have hat some programme program is not the program is	ces used to sub upon request from Date: Date: Cost of the completed onto the complete of the complete o	stantiate some the Canal of Education of Edu	alary discloreer Service  and unders  ion Progra	sures is aves Departness Departne	ailable from nent or Car nformation 027.00. Ad	n the school. This npus Director.



#### **Federal Student Loan Debt**


Calendar	Most recent three	The average amount	The percentage of	The percentage of
Year	year cohort default	of federal student loan	graduates in	enrolled students in
	rate, as reported by	debt of 2022/2022	2022/2022 who took	2022/2022 receiving
	the United State	graduates who took	out federal student	federal student
	Department of	out federal student	loans to pay for this	loans to pay for this
	Education <sup>1</sup>	loans at this institution	program	program
2022	0%	0	0	0
2023	0%	0	0	0

<sup>1</sup>The percentage of students who defaulted on their federal student loans is called the Cohort Default Rate (CDR). It shows the percentage of this school's students who were more than 270 days (9 months) behind on their federal student loans within three years of when the first payment was due. This is the most recent CDR reported by the U.S. Department of Education for the OPEID of this institution.

This fact sheet is filed with the Bureau for Private Postsecondary Education. Regardless of any information you may have relating to completion rates, placement rates, starting salaries, or license exam passage rates, this fact sheet contains the information as calculated pursuant to state law.

Any questions a student may have regarding this fact sheet that have not been satisfactorily answered by the institution may be directed to the Bureau for Private Postsecondary Education at 2535 Capitol Oaks Drive, Suite 400, Sacramento, CA 95833, www.bppe.ca.gov, toll-free phone number (888) 370-7589 or fax (916) 263-1897.

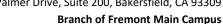
Student Name – Print		
Student Signature	 Date	
School Official	Date	





#### **Definitions:**

- "Number of Students Who Began the Program" means the number of students who began a program who were scheduled to complete the program within 100% of the published program length within the reporting calendar year and excludes all students who cancelled during the cancellation period.
- "Students Available for Graduation" is the number of students who began the program minus the number of students who have died, been incarcerated, or been called to active military duty.
- "Number of On-time Graduates" is the number of students who completed the program within 100% of the published program length within the reporting calendar year.
- "On-time Completion Rate" is the number of on-time graduates divided by the number of students available for graduation.
- "150% Graduates" is the number of students who completed the program within 150% of the program length (includes on-time graduates).
- "150% Completion Rate" is the number of students who completed the program in the reported calendar year within 150% of the published program length, including on-time graduates, divided by the number of students available for graduation.
- "Graduates Available for Employment" means the number of graduates minus the number of graduates unavailable for employment.
- "Graduates Unavailable for Employment" means the graduates who, after graduation, die, become incarcerated, are called to active military duty, are international students that leave the United States or do not have a visa allowing employment in the United States, or are continuing their education in an accredited or bureau-approved postsecondary institution.
- "Graduates Employed in the Field" means graduates who beginning within six months after a student completes the applicable educational program are gainfully employed, whose employment has been reported, and for whom the institution has documented verification of employment. For occupations for which the state requires passing an examination, the six months period begins after the announcement of the examination results for the first examination available after a student completes an applicable educational program.
- "Placement Rate Employed in the Field" is calculated by dividing the number of graduates gainfully employed in the field by the number of graduates available for employment.
- "Number of Graduates Taking Exam" is the number of graduates who took the first available exam in the reported calendar year.
- "First Available Exam Date" is the date for the first available exam after a student completed a program.
- "Passage Rate" is calculated by dividing the number of graduates who passed the exam by the number of graduates who took the reported licensing exam.
- "Number Who Passed First Available Exam" is the number of graduates who took and passed the first available licensing exam after completing the program.
- "Salary" is as reported by graduate or graduate's employer.
- "No Salary Information Reported" is the number of graduates for whom, after making reasonable attempts, the school was not able to obtain salary information.





## **STUDENT'S RIGHT TO CANCEL**

- 1. The student has the right to cancel and obtain a refund of charges paid (as described in the Refund Policy section) through attendance at the first class session, or by 11:59PST on the seventh (7th) day after enrollment, whichever is later.
- 2. "Enrollment" as stated in No. 1 above is defined as the execution of an enrollment agreement signed by all required parties.
- 3. To provide all students in the same class with equal time to cancel after beginning the educational program, the College extends the cancellation period and requires that students exercise the right to cancel by 11:59PST on the seventh (7th) calendar day after their scheduled program start date.
- 4. Students may withdraw from the School at any time after the cancellation period and may receive a pro rata refund as described in the Refund Policy section.
- 5. Cancellation shall occur when the student provides notice of cancellation at the address of their respective campus. This can be communicated by mail, email or hand delivery.
- 6. A cancellation notice, if sent by mail, is effective when deposited in the mail properly addressed with proper postage.
- 7. A cancellation notice need not take any particular form and, however expressed, it is effective if it shows that the student no longer wishes to be bound by the Enrollment Agreement.
- 8. Upon cancellation, if the student has received Federal Student Financial Aid funds, the student is entitled to a refund of monies not paid from Federal Student Financial Aid program funds.





# School Performance Fact Sheet Calendar Years 2022 & 2023

**Educational Program:** Medical Assisting **Program Length:** 9 months

## **On-Time Completion Rates (Graduation Rates)**

Includes data for the two calendar years prior to reporting.

Calendar Year	Number of Students Who Began the Program	Students Available for Graduation	Number of On- Time Graduates	On-Time Completion Rate
2022	152	152	101	67%
2023	330	329	147	45%

Student's Initials:	Date:	
Initial only after you have had s	fficient time to read and understand the inform	mation

# Students Completing Within 150% of the Published Program Length

Calendar	Number of Students	Students Available	150% Graduates	150% Completion
Year	Who Began the Program	for Graduation		Rate
2022	152	152	119	78%
2023	330	329	191	58%

Student's Initials:	Date:
Initial only after you have had suffici	ent time to read and understand the information.

### Job Placement Rates (includes data for the two calendar years prior to reporting)

Calendar Year	Number of Students Who Began the Program	Number of Graduates	Graduates Available for Employment	Graduates Employed in the Field	Placement Rate % Employed in the Field
2022	152	121	119	0	0%
2023	330	196	193	0	0%

The following information is available upon request from the Career Services Department or Campus Director: a list of the employment positions determined to be within this program's field of study, and used to calculate job placement rates.



# Gainfully Employed Categories (includes data for the two calendar years prior to reporting)

# Part-Time vs. Full-Time Employment

Calendar Year	Graduate Employed in the Field 20-29 Hours Per Week	Graduates Employed in the Field at Least 30 Hours Per Week	Total Graduates Employed in the Field
2022	0	0	0
2023	0	0	0

# **Single Position vs. Concurrent Aggregated Position**

Calendar Year	Graduates Employed in the Field in a Single Position	Graduates Employed in the Field in Concurrent Aggregated Positions	Total Graduates Employed in the Field
2022	0	0	0
2023	0	0	0

# **Self-Employed / Freelance Position**

Calendar Year	Graduates Employed who are Self Employed or Working Freelance	Total Graduates Employed in the Field
2022	0	0
2023	0	0

# **Institution Employment**

Calendar Year	Graduates Employed in the Field who are Employed by the Institution, an Employer Owned by the Institution, or an	Total Graduates Employed in the
	Employer who Shares Ownership with the Institution	Field
2022	0	0
2023	0	0

Student's initials:	Date:	
Initial only after you have ha	d sufficient time to read	and understand the information



# License Examination Pass Rates (includes data for the two calendar year prior to reporting)

Calendar Year	Number of Graduates in Calendar Year	Number of Graduates Taking Exam	Number Who Passed First Available Exam	Number Who Failed First Available Exam	Pass Rate
2022	**	**	**	**	**
2023	**	**	**	**	**

<sup>\*\*</sup>This program does not lead to employment requiring licensure.

Student's Initials: \_\_\_\_\_ Date: \_\_\_\_\_

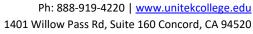
Initial only after you have had sufficient time to read and understand the information.

# Salary and Wage Information (includes data for the two calendar years prior to reporting)

Calendar Year	Graduates Available for Employment	Graduates Employed in Field	\$25,001 - \$30,000	\$30,001 - \$35,000	\$35,001 - \$40,000	No Salary Information Reported
2022	121	0	0	0	0	0
2023	193	0	0	0	0	0

A list of sources used to substantiate salary disclosures is available from the school. This information can be obtained upon request from the Career Services Department or Campus Director.

Student's Initi	als:	Date:	<del></del>
Initial only aft	er you have had suffic	cient time to read and	understand the information.







# **Cost of Education Program**

Total charges for the program for students completing on-time in 2022: \$14,403.00. Additional charges may be incurred if the program is not completed on-time.

Total charges for the program for stube incurred if the program is not con	. 3	\$14,377.00.	Additional charges may
Student's Initials:	Date:		

Initial only after you have had sufficient time to read and understand the information.



#### **Federal Student Loan Debt**

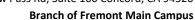
Calendar	Most recent	The average amount	The percentage	The percentage
Year	three year	of federal student	of graduates in	of enrolled
	cohort default	loan debt of	2022/2023	students in
	rate, as	2022/2023	who took out	2022/2023
	reported by the	graduates who took	federal student	receiving federal
	United State	out federal student	loans to pay for	student loans to
	Department of	loans at this	this program	pay for this
	Education <sup>1</sup>	institution		program
2022	0%	\$4,240	55%	55%
2023	0%	\$2,639	36%	28%

<sup>1</sup>The percentage of students who defaulted on their federal student loans is called the Cohort Default Rate (CDR). It shows the percentage of this school's students who were more than 270 days (9 months) behind on their federal student loans within three years of when the first payment was due. This is the most recent CDR reported by the U.S. Department of Education for the OPEID of this institution.

This fact sheet is filed with the Bureau for Private Postsecondary Education. Regardless of any information you may have relating to completion rates, placement rates, starting salaries, or license exam passage rates, this fact sheet contains the information as calculated pursuant to state law.

Any questions a student may have regarding this fact sheet that have not been satisfactorily answered by the institution may be directed to the Bureau for Private Postsecondary Education at 1747 N. Market Blvd. Ste 225 Sacramento, CA 95834 or P.O. Box 980818, West Sacramento, CA 95798-0818, www.bppe.ca.gov, toll-free phone number (888) 370-7589 or fax (916) 263-1897.

Student Name – Print	_	
Student Signature	Date	
School Official	 Date	





#### **Definitions:**

- "Number of Students Who Began the Program" means the number of students who began a program who were scheduled to complete the program within 100% of the published program length within the reporting calendar year and excludes all students who cancelled during the cancellation period.
- "Students Available for Graduation" is the number of students who began the program minus the number of students who have died, been incarcerated, or been called to active military duty.
- "Number of On-time Graduates" is the number of students who completed the program within 100% of the published program length within the reporting calendar year.
- "On-time Completion Rate" is the number of on-time graduates divided by the number of students available for graduation.
- "150% Graduates" is the number of students who completed the program within 150% of the program length (includes on-time graduates).
- "150% Completion Rate" is the number of students who completed the program in the reported calendar year within 150% of the published program length, including on-time graduates, divided by the number of students available for graduation.
- "Graduates Available for Employment" means the number of graduates minus the number of graduates unavailable for employment.
- "Graduates Unavailable for Employment" means the graduates who, after graduation, die, become
  incarcerated, are called to active military duty, are international students that leave the United States or
  do not have a visa allowing employment in the United States, or are continuing their education in an
  accredited or bureau-approved postsecondary institution.
- "Graduates Employed in the Field" means graduates who beginning within six months after a student
  completes the applicable educational program are gainfully employed, whose employment has been
  reported, and for whom the institution has documented verification of employment. For occupations for
  which the state requires passing an examination, the six months period begins after the announcement of
  the examination results for the first examination available after a student completes an applicable
  educational program.
- "Placement Rate Employed in the Field" is calculated by dividing the number of graduates gainfully employed in the field by the number of graduates available for employment.
- "Number of Graduates Taking Exam" is the number of graduates who took the first available exam in the reported calendar year.
- "First Available Exam Date" is the date for the first available exam after a student completed a program.
- "Passage Rate" is calculated by dividing the number of graduates who passed the exam by the number of graduates who took the reported licensing exam.
- "Number Who Passed First Available Exam" is the number of graduates who took and passed the first available licensing exam after completing the program.
- "Salary" is as reported by graduate or graduate's employer.
- "No Salary Information Reported" is the number of graduates for whom, after making reasonable attempts, the school was not able to obtain salary information.



#### STUDENT'S RIGHT TO CANCEL

- 1. The student has the right to cancel and obtain a refund of charges paid (as described in the Refund Policy section) through attendance at the first class session, or by 11:59PST on the seventh (7th) day after enrollment, whichever is later.
- 2. "Enrollment" as stated in No. 1 above is defined as the execution of an enrollment agreement signed by all required parties.
- 3. To provide all students in the same class with equal time to cancel after beginning the educational program, the College extends the cancellation period and requires that students exercise the right to cancel by by 11:59PST on the seventh (7th) calendar day after their scheduled program start date.
- 4. Students may withdraw from the School at any time after the cancellation period and may receive a pro rata refund as described in the Refund Policy section.
- 5. Cancellation shall occur when the student provides notice of cancellation at the address of their respective campus. This can be communicated by mail, email or hand delivery.
- 6. A cancellation notice, if sent by mail, is effective when deposited in the mail properly addressed with proper postage.
- 7. A cancellation notice need not take any particular form and, however expressed, it is effective if it shows that the student no longer wishes to be bound by the Enrollment Agreement.
- 8. Upon cancellation, if the student has received Federal Student Financial Aid funds, the student is entitled to a refund of monies not paid from Federal Student Financial Aid program funds.



# School Performance Fact Sheet Calendar Years 2022 & 2023

**Educational Program:** Vocational Nursing **Program Lengths:** 1620 Hours

## **On-Time Completion Rates (Graduation Rates)**

Includes data for the two calendar years prior to reporting.

Calendar Year	Number of Students Who Began the Program	Students Available for Graduation	Number of On- Time Graduates	On-Time Completion Rate
2022	255	255	162	64%
2023	251	251	171	68%

Student's Initials:	Date:	<del></del>
Initial only after you	have had sufficient time to re-	ad and understand the information.

## **Students Completing Within 150% of the Published Program Length**

Calendar	Number of Students	Students Available	150% Graduates	150% Completion
Year	Who Began the Program	for Graduation		Rate
2022	255	255	170	67%
2023	251	251	188	75%

Student's Initials:	Date:
Initial only after you have had suffici	ent time to read and understand the information.

# Job Placement Rates (includes data for the two calendar years prior to reporting)

Calendar Year	Number of Students Who Began the Program	Number of Graduates	Graduates Available for Employment	Graduates Employed in the Field	Placement Rate % Employed in the Field
2022	255	175	174	0	0%
2023	251	189	188	0	0%

The following information is available upon request from the Career Services Department or Campus Director: a list of the employment positions determined to be within this program's field of study, and used to calculate job placement rates.



# Gainfully Employed Categories (includes data for the two calendar years prior to reporting)

# Part-Time vs. Full-Time Employment

Calendar Year	Graduate Employed in the Field 20-29 Hours Per Week	Graduates Employed in the Field at Least 30 Hours Per Week	Total Graduates Employed in the Field
2022	0	0	0
2023	0	0	0

# **Single Position vs. Concurrent Aggregated Position**

Calendar Year	Graduates Employed in the Field in a Single Position	Graduates Employed in the Field in Concurrent Aggregated Positions	Total Graduates Employed in the Field
2022	0	0	0
2023	0	0	0

# **Self-Employed / Freelance Position**

Calendar Year	Graduates Employed who are Self Employed or Working Freelance	Total Graduates Employed in the Field
2022	0	0
2023	0	0

# **Institution Employment**

Calendar Year	Graduates Employed in the Field who are Employed by the Institution, an Employer Owned by the Institution, or an	Total Graduates Employed in the
	Employer who Shares Ownership with the Institution	Field
2022	0	0
2023	0	0

Student's initials:	Date:	
Initial only after you have ha	d sufficient time to read	and understand the information



# License Examination Pass Rates (includes data for the two calendar year prior to reporting)

Calendar Year	Number of Graduates in Calendar Year	Number of Graduates Taking Exam	Number Who Passed First Available Exam	Number Who Failed First Available Exam	Pass Rate
2022	175	173	164	9	95%
2023	189	188	183	5	97%

Licensure examination passage data is not available from the state agency administering the examination. We are unable to collect data from 1 graduate.

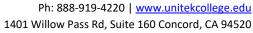
Student's Initials:	Date:
Initial only after you have had suffi	cient time to read and understand the information.

# Salary and Wage Information (includes data for the two calendar years prior to reporting)

Calendar Year	Graduates Available for Employment	Graduates Employed in Field	\$40,001 - \$45,000	\$45,001 - \$50,000	\$50,001 - \$55,000	No Salary Information Reported
2022	174	0	0	0	0	0
2023	188	0	0	0	0	0

A list of sources used to substantiate salary disclosures is available from the school. This information can be obtained upon request from the Career Services Department or Campus Director.

Student's Initials:	Date:
Initial only after you have had so	ufficient time to read and understand the information







# **Cost of Education Program**

Total charges for the program for students completing on-time in 2022: \$37,953.00. Additional charges may be incurred if the program is not completed on-time.

Total charges for the program for students completing on-time in 2023: \$38,507.00. Additional charges may be incurred if the program is not completed on-time.				
Student's Initials:	Date:			

Initial only after you have had sufficient time to read and understand the information.



#### **Federal Student Loan Debt**

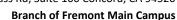
Calendar	Most recent three	The average amount	The percentage of	The percentage of
Year	year cohort default	of federal student loan	graduates in	enrolled students in
	rate, as reported by	debt of 2022/2023	2022/2023 who took	2022/2023 receiving
	the United State	graduates who took	out federal student	federal student
	Department of	out federal student	loans to pay for this	loans to pay for this
	Education <sup>1</sup>	loans at this institution	program	program
2022	0%	\$16,080	91%	82%
2023	0%	\$14,441	79%	71%

<sup>1</sup>The percentage of students who defaulted on their federal student loans is called the Cohort Default Rate (CDR). It shows the percentage of this school's students who were more than 270 days (9 months) behind on their federal student loans within three years of when the first payment was due. This is the most recent CDR reported by the U.S. Department of Education for the OPEID of this institution.

This fact sheet is filed with the Bureau for Private Postsecondary Education. Regardless of any information you may have relating to completion rates, placement rates, starting salaries, or license exam passage rates, this fact sheet contains the information as calculated pursuant to state law.

Any questions a student may have regarding this fact sheet that have not been satisfactorily answered by the institution may be directed to the Bureau for Private Postsecondary Education at 1747 N. Market Blvd. Ste 225 Sacramento, CA 95834 or P.O. Box 980818, West Sacramento, CA 95798-0818, www.bppe.ca.gov, toll-free phone number (888) 370-7589 or fax (916) 263-1897.

Student Name – Print	_	
Student Signature		
 School Official		





#### **Definitions:**

- "Number of Students Who Began the Program" means the number of students who began a program who were scheduled to complete the program within 100% of the published program length within the reporting calendar year and excludes all students who cancelled during the cancellation period.
- "Students Available for Graduation" is the number of students who began the program minus the number of students who have died, been incarcerated, or been called to active military duty.
- "Number of On-time Graduates" is the number of students who completed the program within 100% of the published program length within the reporting calendar year.
- "On-time Completion Rate" is the number of on-time graduates divided by the number of students available for graduation.
- "150% Graduates" is the number of students who completed the program within 150% of the program length (includes on-time graduates).
- "150% Completion Rate" is the number of students who completed the program in the reported calendar year within 150% of the published program length, including on-time graduates, divided by the number of students available for graduation.
- "Graduates Available for Employment" means the number of graduates minus the number of graduates unavailable for employment.
- "Graduates Unavailable for Employment" means the graduates who, after graduation, die, become
  incarcerated, are called to active military duty, are international students that leave the United States or
  do not have a visa allowing employment in the United States, or are continuing their education in an
  accredited or bureau-approved postsecondary institution.
- "Graduates Employed in the Field" means graduates who beginning within six months after a student
  completes the applicable educational program are gainfully employed, whose employment has been
  reported, and for whom the institution has documented verification of employment. For occupations for
  which the state requires passing an examination, the six months period begins after the announcement of
  the examination results for the first examination available after a student completes an applicable
  educational program.
- "Placement Rate Employed in the Field" is calculated by dividing the number of graduates gainfully employed in the field by the number of graduates available for employment.
- "Number of Graduates Taking Exam" is the number of graduates who took the first available exam in the reported calendar year.
- "First Available Exam Date" is the date for the first available exam after a student completed a program.
- "Passage Rate" is calculated by dividing the number of graduates who passed the exam by the number of graduates who took the reported licensing exam.
- "Number Who Passed First Available Exam" is the number of graduates who took and passed the first available licensing exam after completing the program.
- "Salary" is as reported by graduate or graduate's employer.
- "No Salary Information Reported" is the number of graduates for whom, after making reasonable attempts, the school was not able to obtain salary information.



#### STUDENT'S RIGHT TO CANCEL

- 1. The student has the right to cancel and obtain a refund of charges paid (as described in the Refund Policy section) through attendance at the first class session, or by 11:59PST on the seventh (7th) day after enrollment, whichever is later.
- 2. "Enrollment" as stated in No. 1 above is defined as the execution of an enrollment agreement signed by all required parties.
- 3. To provide all students in the same class with equal time to cancel after beginning the educational program, the College extends the cancellation period and requires that students exercise the right to cancel by by 11:59PST on the seventh (7th) calendar day after their scheduled program start date.
- 4. Students may withdraw from the School at any time after the cancellation period and may receive a pro rata refund as described in the Refund Policy section.
- 5. Cancellation shall occur when the student provides notice of cancellation at the address of their respective campus. This can be communicated by mail, email or hand delivery.
- 6. A cancellation notice, if sent by mail, is effective when deposited in the mail properly addressed with proper postage.
- 7. A cancellation notice need not take any particular form and, however expressed, it is effective if it shows that the student no longer wishes to be bound by the Enrollment Agreement.
- 8. Upon cancellation, if the student has received Federal Student Financial Aid funds, the student is entitled to a refund of monies not paid from Federal Student Financial Aid program funds.

# School Performance Fact Sheet Calendar Years 2022 & 2023

Educational Program: Vocational Nursing Prerequisite Course Program Length: 1 month

## **On-Time Completion Rates (Graduation Rates)**

Includes data for the two calendar years prior to reporting.

Calendar	Number of Students	Students Available	Number of On-	On-Time
Year	Who Began the Program	for Graduation	Time Graduates	Completion Rate
2022	384	384	327	85%
2023	340	340	278	82%

Student's Initials:	Date:	
Initial only after ye	ou have had sufficient time to read and understand the infor	mation.

#### **Students Completing Within 150% of the Published Program Length**

Calendar	Number of Students	Students Available	150% Graduates	150% Completion
Year	Who Began the Program	for Graduation		Rate
2022	384	384	108	28%
2023	340	340	0%	0%

Student's Initials:	Date:
nitial only after you have had sufficie	ent time to read and understand the information.

## Job Placement Rates (includes data for the two calendar years prior to reporting)

Calendar Year	Number of Students Who Began the Program	Number of Graduates	Graduates Available for Employment	Graduates Employed in the Field	Placement Rate % Employed in the Field
2022	284	229	329	0	0
2023	340	278	278	0	0

As an avocational course required for admission to the Vocational Nursing program, this course does not lead to employment. The following information is available upon request from the Career Services Department or Campus Director: a list of the employment positions determined to be within this program's field of study, and used to calculate job placement rates.

## Gainfully Employed Categories (includes data for the two calendar years prior to reporting)

## **Part-Time vs. Full-Time Employment**

Calendar Year	Graduate Employed in the Field 20-29 Hours Per Week	Graduates Employed in the Field at Least 30 Hours Per Week	Total Graduates Employed in the Field
2022	0	0	0
2023	0	0	0

## **Single Position vs. Concurrent Aggregated Position**

Calendar Year	Graduates Employed in the Field in a Single Position	Graduates Employed in the Field in Concurrent Aggregated Positions	Total Graduates Employed in the Field
2022	0	0	0
2023	0	0	0

# **Self-Employed / Freelance Position**

Calendar	Graduates Employed who are Self Employed	Total Graduates Employed in the
Year	or Working Freelance	Field
2022	0	0
2023	0	0

## **Institution Employment**

Calendar	Graduates Employed in the Field who are Employed by the	Total Graduates
Year	Institution, an Employer Owned by the Institution, or an	Employed in the
	Employer who Shares Ownership with the Institution	Field
2022	0	0
2023	0	0

Student's Initials:	Date:	

Initial only after you have had sufficient time to read and understand the information



## License Examination Pass Rates (includes data for the two calendar year prior to reporting)

Calendar Year	Number of Graduates in Calendar Year	Number of Graduates Taking Exam	Number Who Passed First Available Exam	Number Who Failed First Available Exam	Pass Rate
2022	**	**	**	**	**
2023	**	**	**	**	**

<sup>\*\*</sup>This program does not lead to employment requiring licensure. Student's Initials: \_\_\_\_\_ Date: \_\_\_\_\_ Initial only after you have had sufficient time to read and understand the information. Salary and Wage Information (includes data for the two calendar years prior to reporting) **Graduates** Graduates \$20,001 \$25,001 \$30,001 \$35,001 **No Salary** Calendar Available for **Employed** in Information Year **Employment** Field \$25,000 \$30,000 \$35,000 \$45,000 Reported 2022 329 0 0 2023 278 0 0 0 0 0 0 As an avocational course required for admission to the Vocational Nursing program, this course does not lead to employment. A list of sources used to substantiate salary disclosures is available from the school. This information can be obtained upon request from the Career Services Department or Campus Director. Date: \_\_\_\_ Student's Initials: \_\_\_\_\_ Initial only after you have had sufficient time to read and understand the information. **Cost of Education Program** Total charges for the program for students completing on-time in 2022: \$1,703.00. Additional charges may be incurred if the program is not completed on-time. Total charges for the program for students completing on-time in 2023: \$1,800.00. Additional charges may be incurred if the program is not completed on-time. Student's Initials: Date: Initial only after you have had sufficient time to read and understand the information.

#### **Federal Student Loan Debt**

Calendar	Most recent three	The average amount	The percentage	The percentage of
Year	year cohort default	of federal student	of graduates in	enrolled students
	rate, as reported by	loan debt of	2022/2023 who	in 2021/2023
	the United State	2022/2023 graduates	took out federal	receiving federal
	Department of	who took out federal	student loans to	student loans to
	Education <sup>1</sup>	student loans at this	pay for this	pay for this
		institution	program	program
2022	0%	\$0	0%	0%
2023	0%	\$0	0%	0%

<sup>&</sup>lt;sup>1</sup>The percentage of students who defaulted on their federal student loans is called the Cohort Default Rate (CDR). It shows the percentage of this school's students who were more than 270 days (9 months) behind on their federal student loans within three years of when the first payment was due. This is the most recent CDR reported by the U.S. Department of Education for the OPEID of this institution.

This fact sheet is filed with the Bureau for Private Postsecondary Education. Regardless of any information you may have relating to completion rates, placement rates, starting salaries, or license exam passage rates, this fact sheet contains the information as calculated pursuant to state law.

Any questions a student may have regarding this fact sheet that have not been satisfactorily answered by the institution may be directed to the Bureau for Private Postsecondary Education at 1747 N. Market Blvd. Ste 225 Sacramento, CA 95834 or P.O. Box 980818, West Sacramento, CA 95798-0818, www.bppe.ca.gov, toll-free phone number (888) 370-7589 or fax (916) 263-1897.

Student Name – Print	_	
Student Signature		
School Official		

#### **Definitions:**

- "Number of Students Who Began the Program" means the number of students who began a program
  who were scheduled to complete the program within 100% of the published program length within the
  reporting calendar year and excludes all students who cancelled during the cancellation period.
- "Students Available for Graduation" is the number of students who began the program minus the number of students who have died, been incarcerated, or been called to active military duty.
- "Number of On-time Graduates" is the number of students who completed the program within 100% of the published program length within the reporting calendar year.
- "On-time Completion Rate" is the number of on-time graduates divided by the number of students available for graduation.
- "150% Graduates" is the number of students who completed the program within 150% of the program length (includes on-time graduates).
- "150% Completion Rate" is the number of students who completed the program in the reported calendar year within 150% of the published program length, including on-time graduates, divided by the number of students available for graduation.
- "Graduates Available for Employment" means the number of graduates minus the number of graduates unavailable for employment.
- "Graduates Unavailable for Employment" means the graduates who, after graduation, die, become
  incarcerated, are called to active military duty, are international students that leave the United States or
  do not have a visa allowing employment in the United States, or are continuing their education in an
  accredited or bureau-approved postsecondary institution.
- "Graduates Employed in the Field" means graduates who beginning within six months after a student
  completes the applicable educational program are gainfully employed, whose employment has been
  reported, and for whom the institution has documented verification of employment. For occupations for
  which the state requires passing an examination, the six months period begins after the announcement of
  the examination results for the first examination available after a student completes an applicable
  educational program.
- "Placement Rate Employed in the Field" is calculated by dividing the number of graduates gainfully employed in the field by the number of graduates available for employment.
- "Number of Graduates Taking Exam" is the number of graduates who took the first available exam in the reported calendar year.
- "First Available Exam Date" is the date for the first available exam after a student completed a program.
- "Passage Rate" is calculated by dividing the number of graduates who passed the exam by the number of graduates who took the reported licensing exam.
- "Number Who Passed First Available Exam" is the number of graduates who took and passed the first available licensing exam after completing the program.
- "Salary" is as reported by graduate or graduate's employer.
- "No Salary Information Reported" is the number of graduates for whom, after making reasonable attempts, the school was not able to obtain salary information.

#### **STUDENT'S RIGHT TO CANCEL**

- 1. The student has the right to cancel and obtain a refund of charges paid (as described in the Refund Policy section) through attendance at the first class session, or by 11:59PST on the seventh (7th) day after enrollment, whichever is later.
- 2. "Enrollment" as stated in No. 1 above is defined as the execution of an enrollment agreement signed by all required parties.
- 3. To provide all students in the same class with equal time to cancel after beginning the educational program, the College extends the cancellation period and requires that students exercise the right to cancel by by 11:59PST on the seventh (7th) calendar day after their scheduled program start date.
- 4. Students may withdraw from the School at any time after the cancellation period and may receive a prorata refund as described in the Refund Policy section.
- 5. Cancellation shall occur when the student provides notice of cancellation at the address of their respective campus. This can be communicated by mail, email or hand delivery.
- 6. A cancellation notice, if sent by mail, is effective when deposited in the mail properly addressed with proper postage.
- 7. A cancellation notice need not take any particular form and, however expressed, it is effective if it shows that the student no longer wishes to be bound by the Enrollment Agreement.
- 8. Upon cancellation, if the student has received Federal Student Financial Aid funds, the student is entitled to a refund of monies not paid from Federal Student Financial Aid program funds.



Student's Initials:

**School Performance Fact Sheet** Calendar Years 2022 & 2023

**Educational Program:** Bachelor of Science in Nursing Program Lengths: 36 months

## **On-Time Completion Rates (Graduation Rates)**

Includes data for the two calendar years prior to reporting.

Calendar Year	Number of Students Who Began the Program	Students Available for Graduation	Number of On- Time Graduates	On-Time Completion Rate	
2022	0	0	0	0	
2023	106	106	80	76%	

Student's Initials:	Date:
Initial only after you have had suffici	ent time to read and understand the information.

#### Students Completing Within 150% of the Published Program Length

Calendar	Number of Students	Students Available	150% Graduates	150% Completion
Year	Who Began the Program	for Graduation		Rate
2022	0	0	0	0
2023	106	106	94	89%

Student's Initials:	Date	Date:						
		661	_			_	 	_

Initial only after you have had sufficient time to read and understand the information.

## Job Placement Rates (includes data for the two calendar years prior to reporting)

Calendar Year	Number of Students Who Began the Program	Number of Graduates	Graduates Available for Employment	Graduates Employed in the Field	Placement Rate % Employed in the Field
2022	0	0	0	0	0%
2023	106	94	94	0	0%

The following information is available upon request from the Career Services Department or Campus Director: a list of the employment positions determined to be within this program's field of study, and used to calculate job placement rates.



## Gainfully Employed Categories (includes data for the two calendar years prior to reporting)

## **Part-Time vs. Full-Time Employment**

Calendar Year	Graduate Employed in the Field 20-29 Hours Per Week	Graduates Employed in the Field at Least 30 Hours Per Week	Total Graduates Employed in the Field		
2022	0	0	0		
2023	0	0	0		

## **Single Position vs. Concurrent Aggregated Position**

Calendar Year	Graduates Employed in the Field in a Single Position	Graduates Employed in the Field in Concurrent Aggregated Positions	Total Graduates Employed in the Field
2022	0	0	0
2023	0	0	0

## **Self-Employed / Freelance Position**

Calendar	Graduates Employed who are Self Employed	Total Graduates Employed in the
Year	or Working Freelance	Field
2022	0	0
2023	0	0

# **Institution Employment**

Calendar	Graduates Employed in the Field who are Employed by the	Total Graduates
Year	Institution, an Employer Owned by the Institution, or an Employer who Shares Ownership with the Institution	Employed in the Field
2022	0	0
2023	0	0

Student's I	initials:			Date: _						
Initial only	aftery	ou have l	nad suffi	cient tim	e to read	and	understand	the i	nforma	ation



## License Examination Pass Rates (includes data for the two calendar year prior to reporting)

Calendar Year	Number of Graduates in Calendar Year	Number of Graduates Taking Exam	Number Who Passed First Available Exam	Number Who Failed First Available Exam	Pass Rate
2022	0	0	0	0	0
2023	94	94	94	0	100%

Licensure examination passage data is not available from the state agency administering the examination. We are unable to collect data from 0 graduates.

Student's Initials:	Date:	
Initial only after you ha	ave had sufficient time to read	and understand the information.

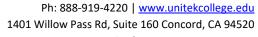
# Salary and Wage Information (includes data for the two calendar years prior to reporting)

Calendar Year	Graduates Available for Employment	Graduates Employed in Field	80,001 - 85,000	\$85,001 - \$90,000	\$90,001 - \$95,000
2022	0	0	0	0	0
2023	94	0	0	0	0

Calendar Year	Graduates Available for Employment	Graduates Employed in Field	95,001 - \$100,000	\$100,001 - +	No Salary Information Reported
2022	0	0	0	0	0
2023	94	0	0	0	0

A list of sources used to substantiate salary disclosures is available from the school. This information can be obtained upon request from the Career Services Department or Campus Director.

Student's Initials:	Date:	<del></del>
Initial only after you	ı have had sufficient time to read aı	nd understand the information.





**Branch of Fremont Main Campus:** 

## **Cost of Education Program**

Total charges for the program for students completing on-time in 2022: \$0.00. Additional charges may be incurred if the program is not completed on-time.

Initial only after you have had sufficient time to read and understand the information.

Total charges for the program for st be incurred if the program is not co	tudents completing on-time in 2023: impleted on-time.	\$143,502.50.	Additional charges may
Student's Initials:	Date:		



#### **Federal Student Loan Debt**

Calendar Years	Most recent three year cohort default rate, as reported by the United State Department of Education <sup>1</sup>	The average amount of federal student loan debt of 2022/2023 graduates who took out federal student loans at this institution	The percentage of graduates in 2022/2023 who took out federal student loans to pay for this program	The percentage of enrolled students in 2022/2023 receiving federal student loans to pay for this program
2022	0%	\$0	0%	0%
2023	0%	\$31,004	95%	89%

<sup>1</sup>The percentage of students who defaulted on their federal student loans is called the Cohort Default Rate (CDR). It shows the percentage of this school's students who were more than 270 days (9 months) behind on their federal student loans within three years of when the first payment was due. This is the most recent CDR reported by the U.S. Department of Education for the OPEID of this institution.

This fact sheet is filed with the Bureau for Private Postsecondary Education. Regardless of any information you may have relating to completion rates, placement rates, starting salaries, or license exam passage rates, this fact sheet contains the information as calculated pursuant to state law.


Any questions a student may have regarding this fact sheet that have not been satisfactorily answered by the institution may be directed to the Bureau for Private Postsecondary Education at 1747 N. Market Blvd. Ste 225 Sacramento, CA 95834 or P.O. Box 980818, West Sacramento, CA 95798-0818, www.bppe.ca.gov, toll-free phone number (888) 370-7589 or fax (916) 263-1897.

Student Name – Print		
Student Signature	Date	
School Official	 Date	



#### **Definitions:**

- "Number of Students Who Began the Program" means the number of students who began a program
  who were scheduled to complete the program within 100% of the published program length within the
  reporting calendar year and excludes all students who cancelled during the cancellation period.
- "Students Available for Graduation" is the number of students who began the program minus the number of students who have died, been incarcerated, or been called to active military duty.
- "Number of On-time Graduates" is the number of students who completed the program within 100% of the published program length within the reporting calendar year.
- "On-time Completion Rate" is the number of on-time graduates divided by the number of students available for graduation.
- "150% Graduates" is the number of students who completed the program within 150% of the program length (includes on-time graduates).
- "150% Completion Rate" is the number of students who completed the program in the reported calendar
  year within 150% of the published program length, including on-time graduates, divided by the number of
  students available for graduation.
- "Graduates Available for Employment" means the number of graduates minus the number of graduates unavailable for employment.
- "Graduates Unavailable for Employment" means the graduates who, after graduation, die, become
  incarcerated, are called to active military duty, are international students that leave the United States or
  do not have a visa allowing employment in the United States, or are continuing their education in an
  accredited or bureau-approved postsecondary institution.
- "Graduates Employed in the Field" means graduates who beginning within six months after a student
  completes the applicable educational program are gainfully employed, whose employment has been
  reported, and for whom the institution has documented verification of employment. For occupations for
  which the state requires passing an examination, the six months period begins after the announcement of
  the examination results for the first examination available after a student completes an applicable
  educational program.
- "Placement Rate Employed in the Field" is calculated by dividing the number of graduates gainfully employed in the field by the number of graduates available for employment.
- "Number of Graduates Taking Exam" is the number of graduates who took the first available exam in the reported calendar year.
- "First Available Exam Date" is the date for the first available exam after a student completed a program.
- "Passage Rate" is calculated by dividing the number of graduates who passed the exam by the number of graduates who took the reported licensing exam.
- "Number Who Passed First Available Exam" is the number of graduates who took and passed the first available licensing exam after completing the program.
- "Salary" is as reported by graduate or graduate's employer.
- "No Salary Information Reported" is the number of graduates for whom, after making reasonable attempts, the school was not able to obtain salary information.





## **STUDENT'S RIGHT TO CANCEL**

- 1. The student has the right to cancel and obtain a refund of charges paid (as described in the Refund Policy section) through attendance at the first class session, or by 11:59PST on the seventh (7th) day after enrollment, whichever is later.
- 2. "Enrollment" as stated in No. 1 above is defined as the execution of an enrollment agreement signed by all required parties.
- 3. To provide all students in the same class with equal time to cancel after beginning the educational program, the College extends the cancellation period and requires that students exercise the right to cancel by 11:59PST on the seventh (7th) calendar day after their scheduled program start date.
- 4. Students may withdraw from the School at any time after the cancellation period and may receive a pro rata refund as described in the Refund Policy section.
- 5. Cancellation shall occur when the student provides notice of cancellation at the address of their respective campus. This can be communicated by mail, email or hand delivery.
- 6. A cancellation notice, if sent by mail, is effective when deposited in the mail properly addressed with proper postage.
- 7. A cancellation notice need not take any particular form and, however expressed, it is effective if it shows that the student no longer wishes to be bound by the Enrollment Agreement.
- 8. Upon cancellation, if the student has received Federal Student Financial Aid funds, the student is entitled to a refund of monies not paid from Federal Student Financial Aid program funds.





# School Performance Fact Sheet Calendar Years 2022 & 2023

**Educational Program:** Associate Degree in Nursing (ADN) **Program Lengths:** 24 months

This program is new, therefore the number of students who graduate, the number who gain employment, and the salaries earned after finishing the program are unknown at this time. Information regarding general salary and placement statistics may be available from government sources or from the institution but is not equivalent to actual performance data. Data for this program is expected to be available for reporting as of 12/1/2026.

## **On-Time Completion Rates (Graduation Rates)**

Includes data for the two calendar years prior to reporting.

Calendar Year	Number of Students Who Began the Program	Students Available for Graduation	Number of On- Time Graduates	On-Time Completion Rate
2022	0	0	0	0
2023	0	0	0	0

Student's Initials:	Date:
Initial only after you have had suffic	ient time to read and understand the information.

## Students Completing Within 150% of the Published Program Length

Calendar Year	Number of Students Who Began the Program	Students Available for Graduation	150% Graduates	150% Completion Rate
2022	0	0	0	0
2023	0	0	0	0

Student's initials:	Date:	 	_	

Initial only after you have had sufficient time to read and understand the information.



## Job Placement Rates (includes data for the two calendar years prior to reporting)

Calendar Year	Number of Students Who Began the Program	Number of Graduates	Graduates Available for Employment	Graduates Employed in the Field	Placement Rate % Employed in the Field
2022	0	0	0	0	0
2023	0	0	0	0	0

The following information is available upon request from the Career Services Department or Campus Director: a list of the employment positions determined to be within this program's field of study, and used to calculate job placement rates.





# Gainfully Employed Categories (includes data for the two calendar years prior to reporting)

#### **Part-Time vs. Full-Time Employment**

Calendar	Graduate Employed in the	Graduates Employed in the Field	Total Graduates
Year	Field 20-29 Hours Per Week	at Least 30 Hours Per Week	Employed in the Field
2022	0	0	0
2023	0	0	0

## **Single Position vs. Concurrent Aggregated Position**

Calendar Year	Graduates Employed in the Field in a Single Position	Graduates Employed in the Field in Concurrent Aggregated Positions	Total Graduates Employed in the Field
2022	0	0	0
2023	0	0	0

## **Self-Employed / Freelance Position**

Calendar Year	Graduates Employed who are Self Employed or Working Freelance	Total Graduates Employed in the Field
2022	0	0
2023	0	0

# **Institution Employment**

Calendar	Graduates Employed in the Field who are Employed by the	Total Graduates
Year	Institution, an Employer Owned by the Institution, or an Employer who Shares Ownership with the Institution	Employed in the Field
2022	0	0
2023	0	0

Student's Initials:	Date:
Jiuuciii 5 iiiiliais.	Date.

Initial only after you have had sufficient time to read and understand the information



## License Examination Pass Rates (includes data for the two calendar year prior to reporting)

Calendar Year	Number of Graduates in Calendar Year	Number of Graduates Taking Exam	Number Who Passed First Available Exam	Number Who Failed First Available Exam	Pass Rate
2022	0	0	0	0	0
2023	0	0	0	0	0

	itials:	Date:					
tial only a	ifter you have ha	nd sufficient tim	e to read a	and unders	tand the ir	nformation	
ary and \	Nage Informat	tion (includes	data for	the two	calendar	years prid	or to reportin
	Graduates	Graduates	\$20,001	\$35,001	\$40,001	\$45,001	No Salary
Calendar	Available for	Employed in	-	-	-	-	Information
Year	Employment	Field	\$25,000	\$40,000	\$45,000	\$50,000	Reported
022	0	0	0	0	0	0	0
.023	0	0	0	0	0	0	0
ist of sour	ces used to subs	tantiate salary c	disclosures	is available	from the	school. This	s information ca
tained up	on request from	the Career Serv	ices Depart	tment or Ca	ampus Dire	ector.	
	itials:	Date:					
udent's In		nd sufficient tim	e to read a	and unders	tand the ir	nformation	
	ifter vou have ha						•
	ifter you have ha						
	ıfter you have ha						
	Ifter you have ha						

Total charges for the program for students completing on-time in 2023: \$0.00. Additional charges may be incurred if the program is not completed on-time.

Student's Initials:	Date:	

Initial only after you have had sufficient time to read and understand the information.



#### **Federal Student Loan Debt**

Calendar Years	Most recent three year cohort default rate, as reported by the United State Department of Education <sup>1</sup>	The average amount of federal student loan debt of 2022/2023 graduates who took out federal student loans at this institution	The percentage of graduates in 2022/2023 who took out federal student loans to pay for this program	The percentage of enrolled students in 2022/2023 receiving federal student loans to pay for this program
2022	0%	\$0	0%	0%
2023	0%	\$0	0%	0%

<sup>1</sup>The percentage of students who defaulted on their federal student loans is called the Cohort Default Rate (CDR). It shows the percentage of this school's students who were more than 270 days (9 months) behind on their federal student loans within three years of when the first payment was due. This is the most recent CDR reported by the U.S. Department of Education for the OPEID of this institution.

This fact sheet is filed with the Bureau for Private Postsecondary Education. Regardless of any information you may have relating to completion rates, placement rates, starting salaries, or license exam passage rates, this fact sheet contains the information as calculated pursuant to state law.

Any questions a student may have regarding this fact sheet that have not been satisfactorily answered by the institution may be directed to the Bureau for Private Postsecondary Education at 1747 N. Market Blvd. Ste 225 Sacramento, CA 95834 or P.O. Box 980818, West Sacramento, CA 95798-0818, www.bppe.ca.gov, toll-free phone number (888) 370-7589 or fax (916) 263-1897.

Student Name – Print		
Student Signature	Date	
School Official	 Date	





#### **Definitions:**

- "Number of Students Who Began the Program" means the number of students who began a program
  who were scheduled to complete the program within 100% of the published program length within the
  reporting calendar year and excludes all students who cancelled during the cancellation period.
- "Students Available for Graduation" is the number of students who began the program minus the number of students who have died, been incarcerated, or been called to active military duty.
- "Number of On-time Graduates" is the number of students who completed the program within 100% of the published program length within the reporting calendar year.
- "On-time Completion Rate" is the number of on-time graduates divided by the number of students available for graduation.
- "150% Graduates" is the number of students who completed the program within 150% of the program length (includes on-time graduates).
- "150% Completion Rate" is the number of students who completed the program in the reported calendar year within 150% of the published program length, including on-time graduates, divided by the number of students available for graduation.
- "Graduates Available for Employment" means the number of graduates minus the number of graduates unavailable for employment.
- "Graduates Unavailable for Employment" means the graduates who, after graduation, die, become
  incarcerated, are called to active military duty, are international students that leave the United States or
  do not have a visa allowing employment in the United States, or are continuing their education in an
  accredited or bureau-approved postsecondary institution.
- "Graduates Employed in the Field" means graduates who beginning within six months after a student
  completes the applicable educational program are gainfully employed, whose employment has been
  reported, and for whom the institution has documented verification of employment. For occupations for
  which the state requires passing an examination, the six months period begins after the announcement of
  the examination results for the first examination available after a student completes an applicable
  educational program.
- "Placement Rate Employed in the Field" is calculated by dividing the number of graduates gainfully employed in the field by the number of graduates available for employment.
- "Number of Graduates Taking Exam" is the number of graduates who took the first available exam in the reported calendar year.
- "First Available Exam Date" is the date for the first available exam after a student completed a program.
- "Passage Rate" is calculated by dividing the number of graduates who passed the exam by the number of graduates who took the reported licensing exam.
- "Number Who Passed First Available Exam" is the number of graduates who took and passed the first available licensing exam after completing the program.
- "Salary" is as reported by graduate or graduate's employer.
- "No Salary Information Reported" is the number of graduates for whom, after making reasonable attempts, the school was not able to obtain salary information.



#### **STUDENT'S RIGHT TO CANCEL**

- 1. The student has the right to cancel and obtain a refund of charges paid (as described in the Refund Policy section) through attendance at the first class session, or by 11:59PST on the seventh (7th) day after enrollment, whichever is later.
- 2. "Enrollment" as stated in No. 1 above is defined as the execution of an enrollment agreement signed by all required parties.
- 3. To provide all students in the same class with equal time to cancel after beginning the educational program, the College extends the cancellation period and requires that students exercise the right to cancel by by 11:59PST on the seventh (7th) calendar day after their scheduled program start date.
- 4. Students may withdraw from the School at any time after the cancellation period and may receive a pro rata refund as described in the Refund Policy section.
- 5. Cancellation shall occur when the student provides notice of cancellation at the address of their respective campus. This can be communicated by mail, email or hand delivery.
- 6. A cancellation notice, if sent by mail, is effective when deposited in the mail properly addressed with proper postage.
- 7. A cancellation notice need not take any particular form and, however expressed, it is effective if it shows that the student no longer wishes to be bound by the Enrollment Agreement.
- 8. Upon cancellation, if the student has received Federal Student Financial Aid funds, the student is entitled to a refund of monies not paid from Federal Student Financial Aid program funds.



# School Performance Fact Sheet Calendar Years 2022 & 2023

**Educational Program:** Associate of Science, Vocational Nursing **Program Length:** 12 months

## **On-Time Completion Rates (Graduation Rates)**

Includes data for the two calendar years prior to reporting.

Calendar Year	Number of Students Who Began the Program	Students Available for Graduation	Number of On- Time Graduates	On-Time Completion Rate
2022	472	472	312	66%
2023	570	570	381	67%

Student's Initials:	Date:	
Initial only after you have h	ad sufficient time to read and under	stand the information.

## **Students Completing Within 150% of the Published Program Length**

Calendar Year	Number of Students Who Began the Program	Students Available for Graduation	150% Graduates	150% Completion Rate
2022	472	472	231	68%
2023	570	570	398	70%

Student's Initials:	Date:
Initial only after you have had	sufficient time to read and understand the information.

## Job Placement Rates (includes data for the two calendar years prior to reporting)

Calendar Year	Number of Students Who Began the Program	Number of Graduates	Graduates Available for Employment	Graduates Employed in the Field	Placement Rate % Employed in the Field
2022	472	321	287	0	0%
2023	570	402	379	0	0%

The following information is available upon request from the Career Services Department or Campus Director: a list of the employment positions determined to be within this program's field of study, and used to calculate job placement rates.



## Gainfully Employed Categories (includes data for the two calendar years prior to reporting)

## Part-Time vs. Full-Time Employment

Calendar Year	Graduates Employed in the Field 20-29 Hours Per Week	Graduates Employed in the Field at Least 30 Hours Per Week	Total Graduates Employed in the Field	
2022	0	0	0	
2023	0	0	0	

## **Single Position vs. Concurrent Aggregated Position**

Calendar Year	Graduates Employed in the Field in a Single Position	Graduates Employed in the Field in Concurrent Aggregated Positions	Total Graduates Employed in the Field
2022	0	0	0
2023	0	0	0

## **Self-Employed / Freelance Position**

Calendar	Graduates Employed who are Self Employed	Total Graduates Employed in the
Year	or Working Freelance	Field
2022	0	0
2023	0	0

## **Institution Employment**

Calendar Year	Graduates Employed in the Field who are Employed by the Institution, an Employer Owned by the Institution, or an Employer who Shares Ownership with the Institution	Total Graduates Employed in the Field
2022	0	0
2023	0	0

Student's initials	: Date:	
Initial only after	you have had sufficient tir	ne to read and understand the information



\*\*This is a post-licensure nursing program.

## <u>License Examination Pass Rates (includes data for the two calendar year prior to reporting)</u>

Calendar Year	Number of Graduates in Calendar Year	Number of Graduates Taking Exam	Number Who Passed First Available Exam	Number Who Failed First Available Exam	Pass Rate
2022	**	**	**	**	**
2023	**	**	**	**	**

Student's Initials: \_\_\_\_\_ Date: \_\_\_\_\_

Initial only after you have had sufficient time to read and understand the information.

## Salary and Wage Information (includes data for the two calendar years prior to reporting)

Calendar Year	Graduates Available for Employment	Graduates Employed in Field	\$35,001 - \$40,000	\$40,001 - \$45,000	\$45,001 - \$50,000	\$50,001 - \$55,000	No Salary Information Reported
2022	287	0	0	0	0	0	0
2023	379	0	0	0	0	0	0

A list of sources used to substantiate salary disclosures is available from the school. This information can	າ be
obtained upon request from the Career Services Department or Campus Director.	

Student's Initials:	Date:
Initial only after you have had suffi	cient time to read and understand the information.



# **Cost of Education Program**

Total charges for the program for students completing on-time in 2022: \$18,961.50. Additional charges may be incurred if the program is not completed on-time.

Total charges for the program for students completing on-time in 2023: \$17,78	31.00. Additional charges may
be incurred if the program is not completed on-time.	

Student's Initials:	Date:	<del></del>
Initial only after you have had su	ufficient time	to read and understand the information.



#### **Federal Student Loan Debt**

Calendar	Most recent	The average	The percentage	The percentage
Year	three year	amount of federal	of graduates in	of enrolled
	cohort default	student loan debt	2022/2023 who	students in
	rate, as	of 2022/2023	took out	2022/2023
	reported by the	graduates who took	federal student	receiving
	United State	out federal student	loans to pay for	federal student
	Department of	loans at this	this program	loans to pay for
	Education <sup>1</sup>	institution		this program
2022	0%	\$9,166	85%	78%
2023	0%			

<sup>1</sup>The percentage of students who defaulted on their federal student loans is called the Cohort Default Rate (CDR). It shows the percentage of this school's students who were more than 270 days (9 months) behind on their federal student loans within three years of when the first payment was due. This is the most recent CDR reported by the U.S. Department of Education for the OPEID of this institution.

This fact sheet is filed with the Bureau for Private Postsecondary Education. Regardless of any information you may have relating to completion rates, placement rates, starting salaries, or license exam passage rates, this fact sheet contains the information as calculated pursuant to state law.

Any questions a student may have regarding this fact sheet that have not been satisfactorily answered by the institution may be directed to the Bureau for Private Postsecondary Education at 1747 N. Market Blvd. Ste 225 Sacramento, CA 95834 or P.O. Box 980818, West Sacramento, CA 95798-0818, www.bppe.ca.gov, toll-free phone number (888) 370-7589 or fax (916) 263-1897.

Student Name – Print		
Student Signature	Date	
School Official	 Date	



#### **Definitions:**

- "Number of Students Who Began the Program" means the number of students who began a program
  who were scheduled to complete the program within 100% of the published program length within the
  reporting calendar year and excludes all students who cancelled during the cancellation period.
- "Students Available for Graduation" is the number of students who began the program minus the number
  of students who have died, been incarcerated, or been called to active military duty.
- "Number of On-time Graduates" is the number of students who completed the program within 100% of the published program length within the reporting calendar year.
- "On-time Completion Rate" is the number of on-time graduates divided by the number of students available for graduation.
- "150% Graduates" is the number of students who completed the program within 150% of the program length (includes on-time graduates).
- "150% Completion Rate" is the number of students who completed the program in the reported calendar year within 150% of the published program length, including on-time graduates, divided by the number of students available for graduation.
- "Graduates Available for Employment" means the number of graduates minus the number of graduates unavailable for employment.
- "Graduates Unavailable for Employment" means the graduates who, after graduation, die, become
  incarcerated, are called to active military duty, are international students that leave the United States or
  do not have a visa allowing employment in the United States, or are continuing their education in an
  accredited or bureau-approved postsecondary institution.
- "Graduates Employed in the Field" means graduates who beginning within six months after a student
  completes the applicable educational program are gainfully employed, whose employment has been
  reported, and for whom the institution has documented verification of employment. For occupations for
  which the state requires passing an examination, the six months period begins after the announcement of
  the examination results for the first examination available after a student completes an applicable
  educational program.
- "Placement Rate Employed in the Field" is calculated by dividing the number of graduates gainfully employed in the field by the number of graduates available for employment.
- "Number of Graduates Taking Exam" is the number of graduates who took the first available exam in the reported calendar year.
- "First Available Exam Date" is the date for the first available exam after a student completed a program.
- "Passage Rate" is calculated by dividing the number of graduates who passed the exam by the number of graduates who took the reported licensing exam.
- "Number Who Passed First Available Exam" is the number of graduates who took and passed the first available licensing exam after completing the program.
- "Salary" is as reported by graduate or graduate's employer.
- "No Salary Information Reported" is the number of graduates for whom, after making reasonable attempts, the school was not able to obtain salary information.



#### STUDENT'S RIGHT TO CANCEL

- 1. The student has the right to cancel and obtain a refund of charges paid (as described in the Refund Policy section) through attendance at the first class session, or by 11:59PST on the seventh (7th) day after enrollment, whichever is later.
- 2. "Enrollment" as stated in No. 1 above is defined as the execution of an enrollment agreement signed by all required parties.
- 3. To provide all students in the same class with equal time to cancel after beginning the educational program, the College extends the cancellation period and requires that students exercise the right to cancel by by 11:59PST on the seventh (7th) calendar day after their scheduled program start date.
- 4. Students may withdraw from the School at any time after the cancellation period and may receive a pro rata refund as described in the Refund Policy section.
- 5. Cancellation shall occur when the student provides notice of cancellation at the address of their respective campus. This can be communicated by mail, email or hand delivery.
- 6. A cancellation notice, if sent by mail, is effective when deposited in the mail properly addressed with proper postage.
- 7. A cancellation notice need not take any particular form and, however expressed, it is effective if it shows that the student no longer wishes to be bound by the Enrollment Agreement.
- 8. Upon cancellation, if the student has received Federal Student Financial Aid funds, the student is entitled to a refund of monies not paid from Federal Student Financial Aid program funds.

Student's Initials:

2023

# School Performance Fact Sheet Calendar Years 2022 & 2023

**Educational Program:** Bachelor of Science in Nursing **Program Lengths:** 36 months

#### **On-Time Completion Rates (Graduation Rates)**

Includes data for the two calendar years prior to reporting.

Calendar	Number of Students	Students Available	Number of On-	On-Time
Year	Who Began the Program	for Graduation	Time Graduates	Completion Rate
2022	160	160	112	70%
2023	123	123	67	55%

otaaciit 5 ii				
nitial only after you have had sufficient time to read and understand the information.				
Students Completing Within 150% of the Published Program Length				
Calendar	Number of Students	Students Available	150% Graduates	150% Completion
Year	Who Began the Program	for Graduation		Rate
2022	160	160	146	91%

123

95

77%

Student's Initials:	Date:
Student S milais.	Date.

123

Initial only after you have had sufficient time to read and understand the information.

Date:

## Job Placement Rates (includes data for the two calendar years prior to reporting)

Calendar Year	Number of Students Who Began the Program	Number of Graduates	Graduates Available for Employment	Graduates Employed in the Field	Placement Rate % Employed in the Field
2022	160	146	146	0	0
2023	123	95	95	0	0%

The following information is available upon request from the Career Services Department or Campus Director: a list of the employment positions determined to be within this program's field of study, and used to calculate job placement rates.



## Gainfully Employed Categories (includes data for the two calendar years prior to reporting)

## Part-Time vs. Full-Time Employment

Calendar Year	Graduate Employed in the Field 20-29 Hours Per Week	Graduates Employed in the Field at Least 30 Hours Per Week	Total Graduates Employed in the Field
2022	0	0	0
2023	0	0	0

#### **Single Position vs. Concurrent Aggregated Position**

Calendar Year	Graduates Employed in the Field in a Single Position	Graduates Employed in the Field in Concurrent Aggregated Positions	Total Graduates Employed in the Field
2022	0	0	0
2023	0	0	0

## **Self-Employed / Freelance Position**

Calendar	Graduates Employed who are Self Employed	Total Graduates Employed in the
Year	or Working Freelance	Field
2022	0	0
2023	0	0

## **Institution Employment**

Calendar Year	Graduates Employed in the Field who are Employed by the Institution, an Employer Owned by the Institution, or an	Total Graduates Employed in the
	Employer who Shares Ownership with the Institution	Field
2022	0	0
2023	0	0

Student's Initials:	Date:	

Initial only after you have had sufficient time to read and understand the information



## <u>License Examination Pass Rates (includes data for the two calendar year prior to reporting)</u>

Calendar Year	Number of Graduates in Calendar Year	Number of Graduates Taking Exam	Number Who Passed First Available Exam	Number Who Failed First Available Exam	Pass Rate
2022	146	146	141	5	97%
2023	95	97	89	8	92%

Licensure examination passage data is not available from the state agency administering the examination. We are unable to collect data from 0 graduates.

Student's Initials:	Date:	<del></del>
Initial only after you have ha	ad sufficient time to read	and understand the information.

## Salary and Wage Information (includes data for the two calendar years prior to reporting)

Calendar Year	Graduates Available for Employment	Graduates Employed in Field	\$60,000 - \$65,001	\$65,000 - \$70,001	\$70,001 - \$75,000	\$75,001 - \$80,000	No Salary Information Reported
2022	146	0	0	0	0	0	0
2023	95	0	0	0	0	0	0

A list of sources used to substantiate salary disclosures is available from the school. This information can be obtained upon request from the Career Services Department or Campus Director.

Student's Initials:	Date:
Initial only after you have had suffice	cient time to read and understand the information.

## **Cost of Education Program**

Total charges for the program for students completing on-time in 2022: \$143,392.00. Additional charges may be incurred if the program is not completed on-time.

Total charges for the program for students completing on-time in 2023: \$143,502.50. Additional charges may be incurred if the program is not completed on-time.

Student's Initials:	Date:	
Initial only after you have h	had sufficient time to read and	understand the information.



#### **Federal Student Loan Debt**

Calendar Years	Most recent three year cohort default rate, as reported by the United State Department of Education <sup>1</sup>	The average amount of federal student loan debt of 2022/2022 graduates who took out federal student loans at this institution	The percentage of graduates in 2022/2022 who took out federal student loans to pay for this program	The percentage of enrolled students in 2022/2022 receiving federal student loans to pay for this program
2022	0%	\$33,957	94%	92%
2023	0%	\$		

<sup>1</sup>The percentage of students who defaulted on their federal student loans is called the Cohort Default Rate (CDR). It shows the percentage of this school's students who were more than 270 days (9 months) behind on their federal student loans within three years of when the first payment was due. This is the most recent CDR reported by the U.S. Department of Education for the OPEID of this institution.

This fact sheet is filed with the Bureau for Private Postsecondary Education. Regardless of any information you may have relating to completion rates, placement rates, starting salaries, or license exam passage rates, this fact sheet contains the information as calculated pursuant to state law.

Any questions a student may have regarding this fact sheet that have not been satisfactorily answered by the institution may be directed to the Bureau for Private Postsecondary Education at 1747 N. Market Blvd. Ste 225 Sacramento, CA 95834 or P.O. Box 980818, West Sacramento, CA 95798-0818, www.bppe.ca.gov, toll-free phone number (888) 370-7589 or fax (916) 263-1897.

Student Name – Print	_	
Student Signature	 Date	
School Official	 Date	



#### **Definitions:**

- "Number of Students Who Began the Program" means the number of students who began a program who were scheduled to complete the program within 100% of the published program length within the reporting calendar year and excludes all students who cancelled during the cancellation period.
- "Students Available for Graduation" is the number of students who began the program minus the number
  of students who have died, been incarcerated, or been called to active military duty.
- "Number of On-time Graduates" is the number of students who completed the program within 100% of the published program length within the reporting calendar year.
- "On-time Completion Rate" is the number of on-time graduates divided by the number of students available for graduation.
- "150% Graduates" is the number of students who completed the program within 150% of the program length (includes on-time graduates).
- "150% Completion Rate" is the number of students who completed the program in the reported calendar
  year within 150% of the published program length, including on-time graduates, divided by the number of
  students available for graduation.
- "Graduates Available for Employment" means the number of graduates minus the number of graduates unavailable for employment.
- "Graduates Unavailable for Employment" means the graduates who, after graduation, die, become
  incarcerated, are called to active military duty, are international students that leave the United States or
  do not have a visa allowing employment in the United States, or are continuing their education in an
  accredited or bureau-approved postsecondary institution.
- "Graduates Employed in the Field" means graduates who beginning within six months after a student
  completes the applicable educational program are gainfully employed, whose employment has been
  reported, and for whom the institution has documented verification of employment. For occupations for
  which the state requires passing an examination, the six months period begins after the announcement of
  the examination results for the first examination available after a student completes an applicable
  educational program.
- "Placement Rate Employed in the Field" is calculated by dividing the number of graduates gainfully employed in the field by the number of graduates available for employment.
- "Number of Graduates Taking Exam" is the number of graduates who took the first available exam in the reported calendar year.
- "First Available Exam Date" is the date for the first available exam after a student completed a program.
- "Passage Rate" is calculated by dividing the number of graduates who passed the exam by the number of graduates who took the reported licensing exam.
- "Number Who Passed First Available Exam" is the number of graduates who took and passed the first available licensing exam after completing the program.
- "Salary" is as reported by graduate or graduate's employer.
- "No Salary Information Reported" is the number of graduates for whom, after making reasonable attempts, the school was not able to obtain salary information.

#### **STUDENT'S RIGHT TO CANCEL**

- 1. The student has the right to cancel and obtain a refund of charges paid (as described in the Refund Policy section) through attendance at the first class session, or by 11:59PST on the seventh (7th) day after enrollment, whichever is later.
- 2. "Enrollment" as stated in No. 1 above is defined as the execution of an enrollment agreement signed by all required parties.
- 3. To provide all students in the same class with equal time to cancel after beginning the educational program, the College extends the cancellation period and requires that students exercise the right to cancel by by 11:59PST on the seventh (7th) calendar day after their scheduled program start date.
- 4. Students may withdraw from the School at any time after the cancellation period and may receive a prorata refund as described in the Refund Policy section.
- 5. Cancellation shall occur when the student provides notice of cancellation at the address of their respective campus. This can be communicated by mail, email or hand delivery.
- 6. A cancellation notice, if sent by mail, is effective when deposited in the mail properly addressed with proper postage.
- 7. A cancellation notice need not take any particular form and, however expressed, it is effective if it shows that the student no longer wishes to be bound by the Enrollment Agreement.
- 8. Upon cancellation, if the student has received Federal Student Financial Aid funds, the student is entitled to a refund of monies not paid from Federal Student Financial Aid program funds.

# School Performance Fact Sheet Calendar Years 2022 & 2023

**Educational Program:** Medical Assisting **Program Length:** 9 months

## **On-Time Completion Rates (Graduation Rates)**

Includes data for the two calendar years prior to reporting.

Calendar Year	Number of Students Who Began the Program	Students Available for Graduation	Number of On- Time Graduates	On-Time Completion Rate
2022	86	86	55	64%
2023	131	131	60	46%

Student's Initials:	Date:
Initial only after you have had suffici	ent time to read and understand the information.

## **Students Completing Within 150% of the Published Program Length**

Calendar	Number of Students	Students Available	150% Graduates	150% Completion
Year	Who Began the Program	for Graduation		Rate
2022	86	86	69	80%
2023	131	131	65	50%

Student's Initials:	Date:	
Initial only after you	have had sufficient time to read and	d understand the information.

## Job Placement Rates (includes data for the two calendar years prior to reporting)

Calendar Year	Number of Students Who Began the Program	Number of Graduates	Graduates Available for Employment	Graduates Employed in the Field	Placement Rate % Employed in the Field
2022	86	70	69	0	0%
2023	131	65	65	0	0%

The following information is available upon request from the Career Services Department or Campus Director: a list of the employment positions determined to be within this program's field of study, and used to calculate job placement rates.



# Gainfully Employed Categories (includes data for the two calendar years prior to reporting)

# Part-Time vs. Full-Time Employment

Calendar Year	Graduates Employed in the Field 20-29 Hours Per Week	Graduates Employed in the Field at Least 30 Hours Per Week	Total Graduates Employed in the Field
2022	0	0	0
2023	0	0	0

# **Single Position vs. Concurrent Aggregated Position**

Calendar Year	Graduates Employed in the Field in a Single Position	Graduates Employed in the Field in Concurrent Aggregated Positions	Total Graduates Employed in the Field
2022	0	0	0
2023	0	0	0

# **Self-Employed / Freelance Position**

Calendar Year	Graduates Employed who are Self Employed or Working Freelance	Total Graduates Employed in the Field
2022	0	0
2023	0	0

# **Institution Employment**

Calendar Year	Graduates Employed in the Field who are Employed by the Institution, an Employer Owned by the Institution, or an Employer who Shares Ownership with the Institution	Total Graduates Employed in the Field
2022	0	0
2023	0	0

Student's Initials:	Date:	
Initial only after you have	had sufficient time to read	and understand the information



## License Examination Pass Rates (includes data for the two calendar year prior to reporting)

Calendar Year	Number of Graduates in Calendar Year	Number of Graduates Taking Exam	Number Who Passed First Available Exam	Number Who Failed First Available Exam	Pass Rate
2022	**	**	**	**	**
2023	**	**	**	**	**

Student's Initials: \_\_\_\_\_ Date: \_\_\_\_

Initial only after you have had sufficient time to read and understand the information.

\*\*This program does not lead to employment requiring licensure.

## Salary and Wage Information (includes data for the two calendar years prior to reporting)

Calendar Year	Graduates Available for Employment	Graduates Employed in Field	\$25,001 - \$30,000	\$30,001 - \$35,000	\$35,001 - \$40,000	No Salary Information Reported
2022	69	0	0	0	0	0
2023	65	0	0	0	0	0

A list of sources used to substantiate salary disclosures is available from the school. This information can be obtained upon request from the Career Services Department or Campus Director.

Student's Initials:	Date:	
Initial only after you have	had sufficient time to read	d and understand the information.



# **Cost of Education Program**

Total charges for the program for students completing on-time in 2022: \$14,403.00. Additional charges may be incurred if the program is not completed on-time.

Total charges for the program for students completing on-time in 2022: \$14,377.00. Additional charges may be incurred if the program is not completed on-time.

Student's Initia	s:	Date:	
Initial only afte	you have had suffici	ent time to read an	d understand the information.



#### **Federal Student Loan Debt**

Calendar	Most recent three	The average amount	The percentage	The percentage of
Year	year cohort default	of federal student	of graduates in	enrolled students in
	rate, as reported by	loan debt of	2022/2023 who	2022/2023 receiving
	the United State	2022/2023 graduates	took out	federal student loans
	Department of	who took out federal	federal student	to pay for this
	Education <sup>1</sup>	student loans at this	loans to pay for	program
		institution	this program	
2022	0%	\$4,789	67%	62%
2023	0%	\$5,596	79%	47%

<sup>1</sup>The percentage of students who defaulted on their federal student loans is called the Cohort Default Rate (CDR). It shows the percentage of this school's students who were more than 270 days (9 months) behind on their federal student loans within three years of when the first payment was due. This is the most recent CDR reported by the U.S. Department of Education for the OPEID of this institution.

This fact sheet is filed with the Bureau for Private Postsecondary Education. Regardless of any information you may have relating to completion rates, placement rates, starting salaries, or license exam passage rates, this fact sheet contains the information as calculated pursuant to state law.

Any questions a student may have regarding this fact sheet that have not been satisfactorily answered by the institution may be directed to the Bureau for Private Postsecondary Education at 1747 N. Market Blvd. Ste 225 Sacramento, CA 95834 or P.O. Box 980818, West Sacramento, CA 95798-0818, www.bppe.ca.gov, toll-free phone number (888) 370-7589 or fax (916) 263-1897.

Student Name – Print	-	
Student Signature	Date	
School Official	 Date	



## **Definitions:**

- "Number of Students Who Began the Program" means the number of students who began a program who were scheduled to complete the program within 100% of the published program length within the reporting calendar year and excludes all students who cancelled during the cancellation period.
- "Students Available for Graduation" is the number of students who began the program minus the number
  of students who have died, been incarcerated, or been called to active military duty.
- "Number of On-time Graduates" is the number of students who completed the program within 100% of the published program length within the reporting calendar year.
- "On-time Completion Rate" is the number of on-time graduates divided by the number of students available for graduation.
- "150% Graduates" is the number of students who completed the program within 150% of the program length (includes on-time graduates).
- "150% Completion Rate" is the number of students who completed the program in the reported calendar year within 150% of the published program length, including on-time graduates, divided by the number of students available for graduation.
- "Graduates Available for Employment" means the number of graduates minus the number of graduates unavailable for employment.
- "Graduates Unavailable for Employment" means the graduates who, after graduation, die, become
  incarcerated, are called to active military duty, are international students that leave the United States or
  do not have a visa allowing employment in the United States, or are continuing their education in an
  accredited or bureau-approved postsecondary institution.
- "Graduates Employed in the Field" means graduates who beginning within six months after a student
  completes the applicable educational program are gainfully employed, whose employment has been
  reported, and for whom the institution has documented verification of employment. For occupations for
  which the state requires passing an examination, the six months period begins after the announcement of
  the examination results for the first examination available after a student completes an applicable
  educational program.
- "Placement Rate Employed in the Field" is calculated by dividing the number of graduates gainfully employed in the field by the number of graduates available for employment.
- "Number of Graduates Taking Exam" is the number of graduates who took the first available exam in the reported calendar year.
- "First Available Exam Date" is the date for the first available exam after a student completed a program.
- "Passage Rate" is calculated by dividing the number of graduates who passed the exam by the number of graduates who took the reported licensing exam.
- "Number Who Passed First Available Exam" is the number of graduates who took and passed the first available licensing exam after completing the program.
- "Salary" is as reported by graduate or graduate's employer.
- "No Salary Information Reported" is the number of graduates for whom, after making reasonable attempts, the school was not able to obtain salary information.



### **STUDENT'S RIGHT TO CANCEL**

- 1. The student has the right to cancel and obtain a refund of charges paid (as described in the Refund Policy section) through attendance at the first class session, or by 11:59PST on the seventh (7th) day after enrollment, whichever is later.
- 2. "Enrollment" as stated in No. 1 above is defined as the execution of an enrollment agreement signed by all required parties.
- 3. To provide all students in the same class with equal time to cancel after beginning the educational program, the College extends the cancellation period and requires that students exercise the right to cancel by 11:59PST on the seventh (7th) calendar day after their scheduled program start date.
- 4. Students may withdraw from the School at any time after the cancellation period and may receive a pro rata refund as described in the Refund Policy section.
- 5. Cancellation shall occur when the student provides notice of cancellation at the address of their respective campus. This can be communicated by mail, email or hand delivery.
- 6. A cancellation notice, if sent by mail, is effective when deposited in the mail properly addressed with proper postage.
- 7. A cancellation notice need not take any particular form and, however expressed, it is effective if it shows that the student no longer wishes to be bound by the Enrollment Agreement.
- 8. Upon cancellation, if the student has received Federal Student Financial Aid funds, the student is entitled to a refund of monies not paid from Federal Student Financial Aid program funds.

# School Performance Fact Sheet Calendar Years 2022 & 2023

Educational Program: Medical Office Administration Program Length: 9 months

# **On-Time Completion Rates (Graduation Rates)**

Includes data for the two calendar years prior to reporting.

Calendar Year	Number of Students Who Began the Program	Students Available for Graduation	Number of On- Time Graduates	On-Time Completion Rate
2022	6	6	1	17%
2023	14	14	5	36%

Student's Initials:	Date:	
Initial only after you have	had sufficient time to rea	d and understand the information.

# **Students Completing Within 150% of the Published Program Length**

Calendar	Number of Students	Students Available	150% Graduates	150% Completion
Year	Who Began the Program	for Graduation		Rate
2022	6	6	1	17%
2023	14	14	5	36%

Student's Initials:	Date:	
Initial only after you have h	had sufficient time to read	and understand the information.

# Job Placement Rates (includes data for the two calendar years prior to reporting)

Calendar Year	Number of Students Who Began the Program	Number of Graduates	Graduates Available for Employment	Graduates Employed in the Field	Placement Rate % Employed in the Field
2022	6	1	1	0	0%
2023	14	6	6	0	0%

The following information is available upon request from the Career Services Department or Campus Director: a list of the employment positions determined to be within this program's field of study, and used to calculate job placement rates.



## Gainfully Employed Categories (includes data for the two calendar years prior to reporting)

## **Part-Time vs. Full-Time Employment**

Calendar Year	Graduate Employed in the Field 20-29 Hours Per Week	Graduates Employed in the Field at Least 30 Hours Per Week	Total Graduates Employed in the Field
2022	0	0	0
2023	0	0	0

# **Single Position vs. Concurrent Aggregated Position**

Calendar Year	Graduates Employed in the Field in a Single Position	Graduates Employed in the Field in Concurrent Aggregated Positions	Total Graduates Employed in the Field
2022	0	0	0
2023	0	0	0

# **Self-Employed / Freelance Position**

Calendar Year	Graduates Employed who are Self Employed or Working Freelance	Total Graduates Employed in the Field
2022	0	0
2023	0	0

# **Institution Employment**

Calendar	Graduates Employed in the Field who are Employed by the	Total Graduates
Year	Institution, an Employer Owned by the Institution, or an	Employed in the
	Employer who Shares Ownership with the Institution	Field
2022	0	0
2023	0	0

Student's Initials:	Date:
Initial only after you have had suffi	cient time to read and understand the informatio



Student's Initials:

## License Examination Pass Rates (includes data for the two calendar year prior to reporting)

Calendar Year	Number of Graduates in Calendar Year	Number of Graduates Taking Exam	Number Who Passed First Available Exam	Number Who Failed First Available Exam	Pass Rate
2022	**	**	**	**	**
2023	**	**	**	**	**

\*\*This program does not lead to employment requiring licensure.

Initial only after you have had sufficient time to read and understand the information.

Date: \_\_\_\_\_ Initial only after you have had sufficient time to read and understand the information. Salary and Wage Information (includes data for the two calendar years prior to reporting) Graduates **Graduates** \$30,001 \$35,001 No Salary Calendar **Available for Employed** Information Year **Employment** in Field \$35,000 \$40,000 Reported 0 2022 1 0 0 0 2023 6 0 0 0 0 A list of sources used to substantiate salary disclosures is available from the school. This information can be obtained upon request from the Career Services Department or Campus Director. Student's Initials: \_\_\_\_ Date: \_\_\_\_\_



## **Cost of Education Program**

Total charges for the program for students completing on-time in 2022: \$13,720.00. Additional charges may be incurred if the program is not completed on-time.

Total charges for the program for stube incurred if the program is not con		\$13,557.00.	Additional charges may
Student's Initials:	Date:		

Initial only after you have had sufficient time to read and understand the information.



## **Federal Student Loan Debt**

Calendar	Most recent	The average amount	The percentage	The percentage of
Year	three year cohort	of federal student	of graduates in	enrolled students
	default rate, as	loan debt of	2022/2023 who	in 2022/2023
	reported by the	2022/2023 graduates	took out federal	receiving federal
	United State	who took out federal	student loans to	student loans to
	Department of	student loans at this	pay for this	pay for this
	Education <sup>1</sup>	institution	program	program
2022	0%	\$9,500	100%	83%
2023	0%	\$7,098	100%	79%

<sup>1</sup>The percentage of students who defaulted on their federal student loans is called the Cohort Default Rate (CDR). It shows the percentage of this school's students who were more than 270 days (9 months) behind on their federal student loans within three years of when the first payment was due. This is the most recent CDR reported by the U.S. Department of Education for the OPEID of this institution.

This fact sheet is filed with the Bureau for Private Postsecondary Education. Regardless of any information you may have relating to completion rates, placement rates, starting salaries, or license exam passage rates, this fact sheet contains the information as calculated pursuant to state law.

Any questions a student may have regarding this fact sheet that have not been satisfactorily answered by the institution may be directed to the Bureau for Private Postsecondary Education at 1747 N. Market Blvd. Ste 225 Sacramento, CA 95834 or P.O. Box 980818, West Sacramento, CA 95798-0818, www.bppe.ca.gov, toll-free phone number (888) 370-7589 or fax (916) 263-1897.

Student Name – Print	_	
Student Signature	Date	
School Official	 Date	



## **Definitions:**

- "Number of Students Who Began the Program" means the number of students who began a program who were scheduled to complete the program within 100% of the published program length within the reporting calendar year and excludes all students who cancelled during the cancellation period.
- "Students Available for Graduation" is the number of students who began the program minus the number
  of students who have died, been incarcerated, or been called to active military duty.
- "Number of On-time Graduates" is the number of students who completed the program within 100% of the published program length within the reporting calendar year.
- "On-time Completion Rate" is the number of on-time graduates divided by the number of students available for graduation.
- "150% Graduates" is the number of students who completed the program within 150% of the program length (includes on-time graduates).
- "150% Completion Rate" is the number of students who completed the program in the reported calendar year within 150% of the published program length, including on-time graduates, divided by the number of students available for graduation.
- "Graduates Available for Employment" means the number of graduates minus the number of graduates unavailable for employment.
- "Graduates Unavailable for Employment" means the graduates who, after graduation, die, become
  incarcerated, are called to active military duty, are international students that leave the United States or
  do not have a visa allowing employment in the United States, or are continuing their education in an
  accredited or bureau-approved postsecondary institution.
- "Graduates Employed in the Field" means graduates who beginning within six months after a student
  completes the applicable educational program are gainfully employed, whose employment has been
  reported, and for whom the institution has documented verification of employment. For occupations for
  which the state requires passing an examination, the six months period begins after the announcement of
  the examination results for the first examination available after a student completes an applicable
  educational program.
- "Placement Rate Employed in the Field" is calculated by dividing the number of graduates gainfully employed in the field by the number of graduates available for employment.
- "Number of Graduates Taking Exam" is the number of graduates who took the first available exam in the reported calendar year.
- "First Available Exam Date" is the date for the first available exam after a student completed a program.
- "Passage Rate" is calculated by dividing the number of graduates who passed the exam by the number of graduates who took the reported licensing exam.
- "Number Who Passed First Available Exam" is the number of graduates who took and passed the first available licensing exam after completing the program.
- "Salary" is as reported by graduate or graduate's employer.
- "No Salary Information Reported" is the number of graduates for whom, after making reasonable attempts, the school was not able to obtain salary information.



#### **STUDENT'S RIGHT TO CANCEL**

- 1. The student has the right to cancel and obtain a refund of charges paid (as described in the Refund Policy section) through attendance at the first class session, or by 11:59PST on the seventh (7th) day after enrollment, whichever is later.
- 2. "Enrollment" as stated in No. 1 above is defined as the execution of an enrollment agreement signed by all required parties.
- 3. To provide all students in the same class with equal time to cancel after beginning the educational program, the College extends the cancellation period and requires that students exercise the right to cancel by 11:59PST on the seventh (7th) calendar day after their scheduled program start date.
- 4. Students may withdraw from the School at any time after the cancellation period and may receive a pro rata refund as described in the Refund Policy section.
- 5. Cancellation shall occur when the student provides notice of cancellation at the address of their respective campus. This can be communicated by mail, email or hand delivery.
- 6. A cancellation notice, if sent by mail, is effective when deposited in the mail properly addressed with proper postage.
- 7. A cancellation notice need not take any particular form and, however expressed, it is effective if it shows that the student no longer wishes to be bound by the Enrollment Agreement.
- 8. Upon cancellation, if the student has received Federal Student Financial Aid funds, the student is entitled to a refund of monies not paid from Federal Student Financial Aid program funds.



# **School Performance Fact Sheet** Calendar Years 2022 & 2023

**Educational Program:** Vocational Nursing Program Lengths: 1620 Hours

# **On-Time Completion Rates (Graduation Rates)**

Includes data for the two calendar years prior to reporting.

Calendar Year	Number of Students Who Began the Program	Students Available for Graduation	Number of On- Time Graduates	On-Time Completion Rate
2022	344	344	214	62%
2023	331	331	247	75%

Year	who Began the Program	for Graduation	Time Graduates	Completion Rate
2022	344	344	214	62%
2023	331	331	247	75%

Initial only after you have had sufficient time to read and understand the information.

## Students Completing Within 150% of the Published Program Length

Calendar	Number of Students	Students Available	150% Graduates	150% Completion
Year	Who Began the Program	for Graduation		Rate
2022	344	344	234	68%
2023	331	331	255	77%

Student's Initials:	Date:
Staatit 3 iiitiais.	Date.

Initial only after you have had sufficient time to read and understand the information.

# Job Placement Rates (includes data for the two calendar years prior to reporting)

Calendar Year	Number of Students Who Began the Program	Number of Graduates	Graduates Available for Employment	Graduates Employed in the Field	Placement Rate % Employed in the Field
2022	344	244	241	0	0%
2023	331	265	257	0	0%

The following information is available upon request from the Career Services Department or Campus Director: a list of the employment positions determined to be within this program's field of study, and used to calculate job placement rates.



# Gainfully Employed Categories (includes data for the two calendar years prior to reporting)

# Part-Time vs. Full-Time Employment

Calendar Year	Graduate Employed in the Field 20-29 Hours Per Week	Graduates Employed in the Field at Least 30 Hours Per Week	Total Graduates Employed in the Field
2022	0	0	0
2023	0	0	0

# **Single Position vs. Concurrent Aggregated Position**

Calendar Year	Graduates Employed in the Field in a Single Position	Graduates Employed in the Field in Concurrent Aggregated Positions	Total Graduates Employed in the Field
2022	0	0	0
2023	0	0	0

# **Self-Employed / Freelance Position**

Calendar	Graduates Employed who are Self Employed	Total Graduates Employed in the
Year	or Working Freelance	Field
2022	0	0
2023	0	0

# **Institution Employment**

Calendar Year	Graduates Employed in the Field who are Employed by the Institution, an Employer Owned by the Institution, or an Employer who Shares Ownership with the Institution	Total Graduates Employed in the Field
2022	0	0
2023	0	0

Student's initials	: Date: _	<del></del>
Initial only after	you have had sufficient tir	ne to read and understand the information



## License Examination Pass Rates (includes data for the two calendar year prior to reporting)

Calendar Year	Number of Graduates in Calendar Year	Number of Graduates Taking Exam	Number Who Passed First Available Exam	Number Who Failed First Available Exam	Pass Rate
2022	244	223	198	25	89%
2023	265	255	239	16	94%

Licensure examination passage data is not available from the state agency administering the examination. We are unable to collect data from 10 graduates.

Student's Initials:	Date:		
Initial only after you have h	nad sufficient time to re	ead and understand the information.	

## Salary and Wage Information (includes data for the two calendar years prior to reporting)

Calendar	Graduates	Graduates	\$40,001	\$45,001	\$50,001	No Salary
Year	Available for	Employed in	-	-	-	Information
Tear	Employment	Field	\$45,000	\$50,000	\$55,000	Reported
2022	241	0	0	0	0	0
2023	257	0	0	0	0	0

A list of sources used to substantiate salary disclosures is available from the school. This information can be obtained upon request from the Career Services Department or Campus Director.

Student's Initials:	Date:	<del></del>
Initial only after you have had suf	fficient time	e to read and understand the information.

# **Cost of Education Program**

Total charges for the program for students completing on-time in 2022: \$37,953.00. Additional charges may be incurred if the program is not completed on-time.

Total charges for the program for students completing on-time in 2023: \$38,507.00. Additional charges may be incurred if the program is not completed on-time.

Student's Initials: _	Date:	
Initial only after yo	ou have had sufficient time to read and understa	nd the information.



#### **Federal Student Loan Debt**

Calendar	Most recent	The average	The percentage	The percentage
Year	three year	amount of federal	of graduates in	of enrolled
	cohort default	student loan debt of	2022/2023 who	students in
	rate, as	2022/2023	took out	2022/2023
	reported by the	graduates who took	federal student	receiving federal
	United State	out federal student	loans to pay for	student loans to
	Department of	loans at this	this program	pay for this
	Education <sup>1</sup>	institution		program
2022	0%	\$12,217	78%	72%
2023	0%	\$14,875	83%	79%

<sup>1</sup>The percentage of students who defaulted on their federal student loans is called the Cohort Default Rate (CDR). It shows the percentage of this school's students who were more than 270 days (9 months) behind on their federal student loans within three years of when the first payment was due. This is the most recent CDR reported by the U.S. Department of Education for the OPEID of this institution.

This fact sheet is filed with the Bureau for Private Postsecondary Education. Regardless of any information you may have relating to completion rates, placement rates, starting salaries, or license exam passage rates, this fact sheet contains the information as calculated pursuant to state law.

Any questions a student may have regarding this fact sheet that have not been satisfactorily answered by the institution may be directed to the Bureau for Private Postsecondary Education at 1747 N. Market Blvd. Ste 225 Sacramento, CA 95834 or P.O. Box 980818, West Sacramento, CA 95798-0818, www.bppe.ca.gov, toll-free phone number (888) 370-7589 or fax (916) 263-1897.

Student Name – Print		
Student Signature	Date	
School Official	 Date	



## **Definitions:**

- "Number of Students Who Began the Program" means the number of students who began a program who were scheduled to complete the program within 100% of the published program length within the reporting calendar year and excludes all students who cancelled during the cancellation period.
- "Students Available for Graduation" is the number of students who began the program minus the number
  of students who have died, been incarcerated, or been called to active military duty.
- "Number of On-time Graduates" is the number of students who completed the program within 100% of the published program length within the reporting calendar year.
- "On-time Completion Rate" is the number of on-time graduates divided by the number of students available for graduation.
- "150% Graduates" is the number of students who completed the program within 150% of the program length (includes on-time graduates).
- "150% Completion Rate" is the number of students who completed the program in the reported calendar year within 150% of the published program length, including on-time graduates, divided by the number of students available for graduation.
- "Graduates Available for Employment" means the number of graduates minus the number of graduates unavailable for employment.
- "Graduates Unavailable for Employment" means the graduates who, after graduation, die, become
  incarcerated, are called to active military duty, are international students that leave the United States or
  do not have a visa allowing employment in the United States, or are continuing their education in an
  accredited or bureau-approved postsecondary institution.
- "Graduates Employed in the Field" means graduates who beginning within six months after a student
  completes the applicable educational program are gainfully employed, whose employment has been
  reported, and for whom the institution has documented verification of employment. For occupations for
  which the state requires passing an examination, the six months period begins after the announcement of
  the examination results for the first examination available after a student completes an applicable
  educational program.
- "Placement Rate Employed in the Field" is calculated by dividing the number of graduates gainfully employed in the field by the number of graduates available for employment.
- "Number of Graduates Taking Exam" is the number of graduates who took the first available exam in the reported calendar year.
- "First Available Exam Date" is the date for the first available exam after a student completed a program.
- "Passage Rate" is calculated by dividing the number of graduates who passed the exam by the number of graduates who took the reported licensing exam.
- "Number Who Passed First Available Exam" is the number of graduates who took and passed the first available licensing exam after completing the program.
- "Salary" is as reported by graduate or graduate's employer.
- "No Salary Information Reported" is the number of graduates for whom, after making reasonable attempts, the school was not able to obtain salary information.



### STUDENT'S RIGHT TO CANCEL

- 1. The student has the right to cancel and obtain a refund of charges paid (as described in the Refund Policy section) through attendance at the first class session, or by 11:59PST on the seventh (7th) day after enrollment, whichever is later.
- 2. "Enrollment" as stated in No. 1 above is defined as the execution of an enrollment agreement signed by all required parties.
- 3. To provide all students in the same class with equal time to cancel after beginning the educational program, the College extends the cancellation period and requires that students exercise the right to cancel by 11:59PST on the seventh (7th) calendar day after their scheduled program start date.
- 4. Students may withdraw from the School at any time after the cancellation period and may receive a pro rata refund as described in the Refund Policy section.
- 5. Cancellation shall occur when the student provides notice of cancellation at the address of their respective campus. This can be communicated by mail, email or hand delivery.
- 6. A cancellation notice, if sent by mail, is effective when deposited in the mail properly addressed with proper postage.
- 7. A cancellation notice need not take any particular form and, however expressed, it is effective if it shows that the student no longer wishes to be bound by the Enrollment Agreement.
- 8. Upon cancellation, if the student has received Federal Student Financial Aid funds, the student is entitled to a refund of monies not paid from Federal Student Financial Aid program funds.

# School Performance Fact Sheet Calendar Years 2022 & 2023

Educational Program: Vocational Nursing Prerequisite Course Program Length: 1 month

# **On-Time Completion Rates (Graduation Rates)**

Includes data for the two calendar years prior to reporting.

Calendar Year	Number of Students Who Began the Program	Students Available for Graduation	Number of On- Time Graduates	On-Time Completion Rate
2022	430	430	371	86%
2023	341	341	266	78%

Student's Initials:	Date:		
Initial only after you have had s	ufficient time t	o read and understand the information.	

## Students Completing Within 150% of the Published Program Length

Calendar	Number of Students	Students Available	150% Graduates	150% Completion
Year	Who Began the Program	for Graduation		Rate
2022	430	430	134	31%
2023	341	241	0%	0%

Student's Initials:	Date:
Initial only after you have had suffici	ent time to read and understand the information.

# Job Placement Rates (includes data for the two calendar years prior to reporting)

Calendar Year	Number of Students Who Began the Program	Number of Graduates	Graduates Available for Employment	Graduates Employed in the Field	Placement Rate % Employed in the Field
2022	430	372	372	0	0
2023	341	267	267	0	0

As an avocational course required for admission to the Vocational Nursing program, this course does not lead to employment. The following information is available upon request from the Career Services Department or Campus Director: a list of the employment positions determined to be within this program's field of study, and used to calculate job placement rates.



# Gainfully Employed Categories (includes data for the two calendar years prior to reporting)

# Part-Time vs. Full-Time Employment

Calendar Year	Graduate Employed in the Field 20-29 Hours Per Week	Graduates Employed in the Field at Least 30 Hours Per Week	Total Graduates Employed in the Field
2022	0	0	0
2023	0	0	0

# **Single Position vs. Concurrent Aggregated Position**

Calendar Year	Graduates Employed in the Field in a Single Position	Graduates Employed in the Field in Concurrent Aggregated Positions	Total Graduates Employed in the Field
2022	0	0	0
2023	0	0	0

# **Self-Employed / Freelance Position**

Calendar Year	Graduates Employed who are Self Employed or Working Freelance	Total Graduates Employed in the Field
rear	or working rreeiance	rielu
2022	0	0
2023	0	0

# **Institution Employment**

Calendar Year	Graduates Employed in the Field who are Employed by the Institution, an Employer Owned by the Institution, or an Employer who Shares Ownership with the Institution	Total Graduates Employed in the Field
2022	0	0
2023	0	0

Student's initials:	Date:	<del></del>
Initial only after you hav	e had sufficient time to re	ead and understand the information



\*\*This program does not lead to employment requiring licensure.

## License Examination Pass Rates (includes data for the two calendar year prior to reporting)

Calendar Year	Number of Graduates in Calendar Year	Number of Graduates Taking Exam	Number Who Passed First Available Exam	Number Who Failed First Available Exam	Pass Rate
2022	**	**	**	**	**
2023	**	**	**	**	**

Student's Initials: Date: Initial only after you have had sufficient time to read and understand the information. Salary and Wage Information (includes data for the two calendar years prior to reporting) Graduates \$20,001 Graduates \$35,001 \$40,001 \$45,001 No Salary Calendar **Available for Employed** in Information Year **Field** \$35,000 \$40,000 \$45,000 \$50,000 **Employment** Reported 2022 372 0 0 0 0 0 0 2023 267 0 0 0 0 0 0 As an avocational course required for admission to the Vocational Nursing program, this course does not lead to employment. A list of the objective sources of information used to substantiate the salary disclosures is available upon request from the Career Services Department or Campus Director Student's Initials: \_\_\_\_\_ Date: \_\_\_\_\_ Initial only after you have had sufficient time to read and understand the information. **Cost of Education Program** Total charges for the program for students completing on-time in 2022: \$1,703.00. Additional charges may be incurred if the program is not completed on-time. Total charges for the program for students completing on-time in 2023: \$1,800.00. Additional charges may be incurred if the program is not completed on-time. Student's Initials: Date:

Initial only after you have had sufficient time to read and understand the information.



#### **Federal Student Loan Debt**

Calendar	Most recent	The average	The percentage of	The percentage of
Year	three year	amount of federal	graduates in	enrolled students
	cohort default	student loan debt	2022/2023 who	in 2022/2023
	rate, as reported	of 2022/2023	took out federal	receiving federal
	by the United	graduates who	student loans to	student loans to
	State	took out federal	pay for this	pay for this
	Department of	student loans at	program	program
	Education <sup>1</sup>	this institution		
2022	0%	\$0	0%	0%
2023	0%	\$0	0%	0%

<sup>1</sup>The percentage of students who defaulted on their federal student loans is called the Cohort Default Rate (CDR). It shows the percentage of this school's students who were more than 270 days (9 months) behind on their federal student loans within three years of when the first payment was due. This is the most recent CDR reported by the U.S. Department of Education for the OPEID of this institution.

This fact sheet is filed with the Bureau for Private Postsecondary Education. Regardless of any information you may have relating to completion rates, placement rates, starting salaries, or license exam passage rates, this fact sheet contains the information as calculated pursuant to state law.

Any questions a student may have regarding this fact sheet that have not been satisfactorily answered by the institution may be directed to the Bureau for Private Postsecondary Education at 1747 N. Market Blvd. Ste 225 Sacramento, CA 95834 or P.O. Box 980818, West Sacramento, CA 95798-0818, www.bppe.ca.gov, toll-free phone number (888) 370-7589 or fax (916) 263-1897.

Student Name – Print		
Student Signature	Date	
School Official	Date	



## **Definitions:**

- "Number of Students Who Began the Program" means the number of students who began a program
  who were scheduled to complete the program within 100% of the published program length within the
  reporting calendar year and excludes all students who cancelled during the cancellation period.
- "Students Available for Graduation" is the number of students who began the program minus the number of students who have died, been incarcerated, or been called to active military duty.
- "Number of On-time Graduates" is the number of students who completed the program within 100% of the published program length within the reporting calendar year.
- "On-time Completion Rate" is the number of on-time graduates divided by the number of students available for graduation.
- "150% Graduates" is the number of students who completed the program within 150% of the program length (includes on-time graduates).
- "150% Completion Rate" is the number of students who completed the program in the reported calendar year within 150% of the published program length, including on-time graduates, divided by the number of students available for graduation.
- "Graduates Available for Employment" means the number of graduates minus the number of graduates unavailable for employment.
- "Graduates Unavailable for Employment" means the graduates who, after graduation, die, become
  incarcerated, are called to active military duty, are international students that leave the United States or
  do not have a visa allowing employment in the United States, or are continuing their education in an
  accredited or bureau-approved postsecondary institution.
- "Graduates Employed in the Field" means graduates who beginning within six months after a student
  completes the applicable educational program are gainfully employed, whose employment has been
  reported, and for whom the institution has documented verification of employment. For occupations for
  which the state requires passing an examination, the six months period begins after the announcement of
  the examination results for the first examination available after a student completes an applicable
  educational program.
- "Placement Rate Employed in the Field" is calculated by dividing the number of graduates gainfully employed in the field by the number of graduates available for employment.
- "Number of Graduates Taking Exam" is the number of graduates who took the first available exam in the reported calendar year.
- "First Available Exam Date" is the date for the first available exam after a student completed a program.
- "Passage Rate" is calculated by dividing the number of graduates who passed the exam by the number of graduates who took the reported licensing exam.
- "Number Who Passed First Available Exam" is the number of graduates who took and passed the first available licensing exam after completing the program.
- "Salary" is as reported by graduate or graduate's employer.
- "No Salary Information Reported" is the number of graduates for whom, after making reasonable attempts, the school was not able to obtain salary information.

## **STUDENT'S RIGHT TO CANCEL**

- 1. The student has the right to cancel and obtain a refund of charges paid (as described in the Refund Policy section) through attendance at the first class session, or by 11:59PST on the seventh (7th) day after enrollment, whichever is later.
- 2. "Enrollment" as stated in No. 1 above is defined as the execution of an enrollment agreement signed by all required parties.
- 3. To provide all students in the same class with equal time to cancel after beginning the educational program, the College extends the cancellation period and requires that students exercise the right to cancel by 11:59PST on the seventh (7th) calendar day after their scheduled program start date.
- 4. Students may withdraw from the School at any time after the cancellation period and may receive a prorata refund as described in the Refund Policy section.
- 5. Cancellation shall occur when the student provides notice of cancellation at the address of their respective campus. This can be communicated by mail, email or hand delivery.
- 6. A cancellation notice, if sent by mail, is effective when deposited in the mail properly addressed with proper postage.
- 7. A cancellation notice need not take any particular form and, however expressed, it is effective if it shows that the student no longer wishes to be bound by the Enrollment Agreement.
- 8. Upon cancellation, if the student has received Federal Student Financial Aid funds, the student is entitled to a refund of monies not paid from Federal Student Financial Aid program funds.



# School Performance Fact Sheet Calendar Years 2022 & 2023

**Educational Program:** Medical Assisting **Program Length:** 9 months

## **On-Time Completion Rates (Graduation Rates)**

Includes data for the two calendar years prior to reporting.

Calendar Year	Number of Students Who Began the Program	Students Available for Graduation	Number of On- Time Graduates	On-Time Completion Rate
2022	172	172	88	51%
2023	290	288	126	44%

Student's Initials:	Date:
Initial only after you have had suffici	ent time to read and understand the information.

## Students Completing Within 150% of the Published Program Length

Calendar	Number of Students	Students Available	150% Graduates	150% Completion
Year	Who Began the Program	for Graduation		Rate
2022	172	172	103	60%
2023	290	288	155	54%

Student's Initials:	Date:	<del></del>
Initial only after you h	have had sufficient time to read	and understand the information

## Job Placement Rates (includes data for the two calendar years prior to reporting)

Calendar Year	Number of Students Who Began the Program	Number of Graduates	Graduates Available for Employment	Graduates Employed in the Field	Placement Rate % Employed in the Field
2022	172	106	106	0	0%
2023	290	155	152	0	0%

The following information is available upon request from the Career Services Department or Campus Director: a list of the employment positions determined to be within this program's field of study, and used to calculate job placement rates.



# Gainfully Employed Categories (includes data for the two calendar years prior to reporting)

# Part-Time vs. Full-Time Employment

Calendar Year	Graduates Employed in the Field 20-29 Hours Per Week	Graduates Employed in the Field at Least 30 Hours Per Week	Total Graduates Employed in the Field
2022	0	0	0
2023	0	0	0

# **Single Position vs. Concurrent Aggregated Position**

Calendar Year	Graduates Employed in the Field in a Single Position	Graduates Employed in the Field in Concurrent Aggregated Positions	Total Graduates Employed in the Field
2022	79	0	0
2023	89	0	0

# **Self-Employed / Freelance Position**

Calendar Year	Graduates Employed who are Self Employed or Working Freelance	Total Graduates Employed in the Field
2022	0	0
2023	0	0

# **Institution Employment**

Calendar Year	Graduates Employed in the Field who are Employed by the Institution, an Employer Owned by the Institution, or an Employer who Shares Ownership with the Institution	Total Graduates Employed in the Field
2022	0	0
2023	0	0

Student's initials:	Date:		
Initial only after you have	had sufficient time to r	read and understand the inforr	mation



# License Examination Pass Rates (includes data for the two calendar year prior to reporting)

Calendar Year	Number of Graduates in Calendar Year	Number of Graduates Taking Exam	Number Who Passed First Available Exam	Number Who Failed First Available Exam	Pass Rate
2022	**	**	**	**	**
2023	**	**	**	**	**

<sup>\*\*</sup>This program does not lead to employment requiring licensure.

Student's Initials:	Date:		
Initial only after you have had	sufficient time to	o read and understand the information.	

## Salary and Wage Information (includes data for the two calendar years prior to reporting)

Calendar Year	Graduates Available for	Graduates Employed in	\$20,001	\$25,001 -	\$30,001	\$35,001 -	\$40,001 -
rear	Employment	Field	\$25,000	\$30,000	\$35,000	\$40,000	\$45,000
2022	106	0	0	0	0	0	0
2023	152	0	0	0	0	0	0

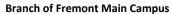
Calendar Year	Graduates Available for Employment	Graduates Employed in Field	\$45,001 - \$50,000	\$50,001 - \$55,000	\$55,001 - \$60,000	\$60,001 - \$65,000	\$65,001 - \$70,000
2022	106	0	0	0	0	0	0
2023	152	0	0	0	0	0	0

Calendar Year	Graduates Available for Employment	Graduates Employed in Field	\$70,001 - \$75,000	\$75,001 - \$80,000	\$80,001 - \$85,000	\$85,001 - \$90,000	\$90,001 - \$95,000
2022	106	0	0	0	0	0	0
2023	152	0	0	0	0	0	0

Calendar Year	Graduates Available for Employment	Graduates Employed in Field	\$95,001 - \$100,000	\$100,000 - +	No Salary Information Reported
2022	106	0	0	0	0
2023	152	0	0	0	0

A list of sources used to substantiate salary disclosures is available from the school. This information can be obtained upon request from the Career Services Department or Campus Director.

Student's Initials:	Date:	<del></del>
Initial only after you have l	had sufficient time to rea	d and understand the information





# **Cost of Education Program**

Total charges for the program for students completing on-time in 2022: \$13,360.50. Additional charges may be incurred if the program is not completed on-time.
Total charges for the program for students completing on-time in 2023: \$13,334.50.

Additional charges may be	incurred if the program is	s not completed on-time.
Student's Initials:	Date:	
Initial only after you have	had sufficient time to rea	ad and understand the information



### **Federal Student Loan Debt**

Calendar Year	Most recent three year cohort default rate, as reported by the United State Department of Education <sup>1</sup>	The average amount of federal student loan debt of 2022/2023 graduates who took out federal student loans at this institution	The percentage of graduates in 2022/2023 who took out federal student loans to pay for this program	The percentage of enrolled students in 2022/2023 receiving federal student loans to pay for this program
2022	0%	\$5,430	78%	67%
2023	0%	\$3,373	53%	41%

<sup>&</sup>lt;sup>1</sup>The percentage of students who defaulted on their federal student loans is called the Cohort Default Rate (CDR). It shows the percentage of this school's students who were more than 270 days (9 months) behind on their federal student loans within three years of when the first payment was due. This is the most recent CDR reported by the U.S. Department of Education for the OPEID of this institution.

This fact sheet is filed with the Bureau for Private Postsecondary Education. Regardless of any information you may have relating to completion rates, placement rates, starting salaries, or license exam passage rates, this fact sheet contains the information as calculated pursuant to state law.

Any questions a student may have regarding this fact sheet that have not been satisfactorily answered by the institution may be directed to the Bureau for Private Postsecondary Education at 1747 N. Market Blvd. Ste 225 Sacramento, CA 95834 or P.O. Box 980818, West Sacramento, CA 95798-0818, www.bppe.ca.gov, toll-free phone number (888) 370-7589 or fax (916) 263-1897.

Student Name – Print	_	
Student Signature		
School Official		





### **Definitions:**

- "Number of Students Who Began the Program" means the number of students who began a program
  who were scheduled to complete the program within 100% of the published program length within the
  reporting calendar year and excludes all students who cancelled during the cancellation period.
- "Students Available for Graduation" is the number of students who began the program minus the number of students who have died, been incarcerated, or been called to active military duty.
- "Number of On-time Graduates" is the number of students who completed the program within 100% of the published program length within the reporting calendar year.
- "On-time Completion Rate" is the number of on-time graduates divided by the number of students available for graduation.
- "150% Graduates" is the number of students who completed the program within 150% of the program length (includes on-time graduates).
- "150% Completion Rate" is the number of students who completed the program in the reported calendar year within 150% of the published program length, including on-time graduates, divided by the number of students available for graduation.
- "Graduates Available for Employment" means the number of graduates minus the number of graduates unavailable for employment.
- "Graduates Unavailable for Employment" means the graduates who, after graduation, die, become
  incarcerated, are called to active military duty, are international students that leave the United States or
  do not have a visa allowing employment in the United States, or are continuing their education in an
  accredited or bureau-approved postsecondary institution.
- "Graduates Employed in the Field" means graduates who beginning within six months after a student
  completes the applicable educational program are gainfully employed, whose employment has been
  reported, and for whom the institution has documented verification of employment. For occupations for
  which the state requires passing an examination, the six months period begins after the announcement of
  the examination results for the first examination available after a student completes an applicable
  educational program.
- "Placement Rate Employed in the Field" is calculated by dividing the number of graduates gainfully employed in the field by the number of graduates available for employment.
- "Number of Graduates Taking Exam" is the number of graduates who took the first available exam in the reported calendar year.
- "First Available Exam Date" is the date for the first available exam after a student completed a program.
- "Passage Rate" is calculated by dividing the number of graduates who passed the exam by the number of graduates who took the reported licensing exam.
- "Number Who Passed First Available Exam" is the number of graduates who took and passed the first available licensing exam after completing the program.
- "Salary" is as reported by graduate or graduate's employer.
- "No Salary Information Reported" is the number of graduates for whom, after making reasonable attempts, the school was not able to obtain salary information.





### STUDENT'S RIGHT TO CANCEL

- 1. The student has the right to cancel and obtain a refund of charges paid (as described in the Refund Policy section) through attendance at the first class session, or by 11:59PST on the seventh (7th) day after enrollment, whichever is later.
- 2. "Enrollment" as stated in No. 1 above is defined as the execution of an enrollment agreement signed by all required parties.
- 3. To provide all students in the same class with equal time to cancel after beginning the educational program, the College extends the cancellation period and requires that students exercise the right to cancel by by 11:59PST on the seventh (7th) calendar day after their scheduled program start date.
- 4. Students may withdraw from the School at any time after the cancellation period and may receive a pro rata refund as described in the Refund Policy section.
- 5. Cancellation shall occur when the student provides notice of cancellation at the address of their respective campus. This can be communicated by mail, email or hand delivery.
- 6. A cancellation notice, if sent by mail, is effective when deposited in the mail properly addressed with proper postage.
- 7. A cancellation notice need not take any particular form and, however expressed, it is effective if it shows that the student no longer wishes to be bound by the Enrollment Agreement.
- 8. Upon cancellation, if the student has received Federal Student Financial Aid funds, the student is entitled to a refund of monies not paid from Federal Student Financial Aid program funds.



# School Performance Fact Sheet Calendar Years 2022 & 2023

**Educational Program:** Vocational Nursing **Program Lengths:** 1620 Hours

# **On-Time Completion Rates (Graduation Rates)**

Includes data for the two calendar years prior to reporting.

Calendar Year	Number of Students Who Began the Program	Students Available for Graduation	Number of On- Time Graduates	On-Time Completion Rate
2022	326	326	172	53%
2023	318	318	221	70%

Student's Initials:	: Date:	
Initial only after y	you have had sufficient time to read and understand the	information.

## Students Completing Within 150% of the Published Program Length

Calendar	Number of Students	Students Available	150% Graduates	150% Completion
Year	Who Began the Program	for Graduation		Rate
2022	326	326	195	60%
2023	318	318	227	71%

Student's Initials:	Date:	
Initial only after you	have had sufficient time to read an	d understand the information.

# Job Placement Rates (includes data for the two calendar years prior to reporting)

Calendar Year	Number of Students Who Began the Program	Number of Graduates	Graduates Available for Employment	Graduates Employed in the Field	Placement Rate % Employed in the Field
2022	326	200	198	0	0%
2023	318	231	230	0	0%

The following information is available upon request from the Career Services Department or Campus Director: a list of the employment positions determined to be within this program's field of study, and used to calculate job placement rates.



# Gainfully Employed Categories (includes data for the two calendar years prior to reporting)

# Part-Time vs. Full-Time Employment

Calendar Year	Graduate Employed in the Field 20-29 Hours Per Week	Graduates Employed in the Field at Least 30 Hours Per Week	Total Graduates Employed in the Field
2022	0	0	0
2023	0	0	0

# **Single Position vs. Concurrent Aggregated Position**

Calendar Year	Graduates Employed in the Field in a Single Position	Graduates Employed in the Field in Concurrent Aggregated Positions	Total Graduates Employed in the Field
2022	0	0	0
2023	0	0	0

# **Self-Employed / Freelance Position**

Calendar	Graduates Employed who are Self Employed	Total Graduates Employed in the
Year	or Working Freelance	Field
2022	0	0
2023	0	0

# **Institution Employment**

Calendar	Graduates Employed in the Field who are Employed by the	Total Graduates
Year	Institution, an Employer Owned by the Institution, or an	Employed in the
	Employer who Shares Ownership with the Institution	Field
2022	0	0
2023	0	0

Student's Initials:	Date:
---------------------	-------

Initial only after you have had sufficient time to read and understand the information



# License Examination Pass Rates (includes data for the two calendar year prior to reporting)

Calendar Year	Number of Graduates in Calendar Year	Number of Graduates Taking Exam	Number Who Passed First Available Exam	Number Who Failed First Available Exam	Pass Rate
2022	200	196	184	12	94%
2023	231	228	220	8	96%

Licensure examination passage data is not available from the state agency administering the examination. We are unable to collect data from 4 graduates.

Student's Initials:	Date:		
Initial only after y	ou have had sufficient tii	me to read and understand the	information.

# Salary and Wage Information (includes data for the two calendar years prior to reporting)

Calendar Year	Graduates Available for Employment	Graduates Employed in Field	\$40,001 - \$45,000	\$45,001 - \$50,000	\$50,001 - \$55,000	\$55,001 - \$60,000	\$60,001 - \$65,000
2022	198	0	0	0	0	0	0
2023	230	0	0	0	0	0	0

Calendar Year	Graduates Available for Employment	Graduates Employed in Field	\$65,001 - \$70,000	\$70,001 - \$75,000	\$75,001 - \$80,000	\$80,001 - \$85,000	\$85,001 - \$90,000
2022	198	0	0	0	0	0	0
2023	230	0	0	0	0	0	0

Calendar Year	Graduates Available for Employment	Graduates Employed in Field	\$90,001 - \$95,000	\$95,001 - \$100,000	\$100,000 +	No Salary Information Reported
2022	198	0	0	0	0	0
2023	230	n	0	0	0	0

A list of sources used to substantiate salary disclosures is available from the school. This information can be obtained upon request from the Career Services Department or Campus Director.

Student's Initials:	Date:	

Initial only after you have had sufficient time to read and understand the information.





# **Cost of Education Program**

Total charges for the program for students completing on-time in 202	2: \$37,047.50.
Additional charges may be incurred if the program is not completed of	n-time.

Total charges for the progr Additional charges may be	•	ing on-time in 2023: \$37,604.00. s not completed on-time.
Student's Initials:	Date:	
Initial only after you have	had sufficient time to rea	ad and understand the information



## **Federal Student Loan Debt**

Calendar	Most recent three	The average	The percentage of	The percentage of
Year	year cohort	amount of federal	graduates in	enrolled students in
	default rate, as	student loan debt	2023/2023 who took	2022/2023 receiving
	reported by the	of 2022/2023	out federal student	federal student
	United State	graduates who	loans to pay for this	loans to pay for this
	Department of	took out federal	program	program
	Education <sup>1</sup>	student loans at		
		this institution		
2022	0%	\$15,473	91%	87%
2023	0%	\$14,482	87%	84%

<sup>1</sup>The percentage of students who defaulted on their federal student loans is called the Cohort Default Rate (CDR). It shows the percentage of this school's students who were more than 270 days (9 months) behind on their federal student loans within three years of when the first payment was due. This is the most recent CDR reported by the U.S. Department of Education for the OPEID of this institution.

This fact sheet is filed with the Bureau for Private Postsecondary Education. Regardless of any information you may have relating to completion rates, placement rates, starting salaries, or license exam passage rates, this fact sheet contains the information as calculated pursuant to state law.

Any questions a student may have regarding this fact sheet that have not been satisfactorily answered by the institution may be directed to the Bureau for Private Postsecondary Education at 1747 N. Market Blvd. Ste 225 Sacramento, CA 95834 or P.O. Box 980818, West Sacramento, CA 95798-0818, www.bppe.ca.gov, toll-free phone number (888) 370-7589 or fax (916) 263-1897.

Student Name – Print	_	
Student Signature		
School Official		





## **Definitions:**

- "Number of Students Who Began the Program" means the number of students who began a program
  who were scheduled to complete the program within 100% of the published program length within the
  reporting calendar year and excludes all students who cancelled during the cancellation period.
- "Students Available for Graduation" is the number of students who began the program minus the number of students who have died, been incarcerated, or been called to active military duty.
- "Number of On-time Graduates" is the number of students who completed the program within 100% of the published program length within the reporting calendar year.
- "On-time Completion Rate" is the number of on-time graduates divided by the number of students available for graduation.
- "150% Graduates" is the number of students who completed the program within 150% of the program length (includes on-time graduates).
- "150% Completion Rate" is the number of students who completed the program in the reported calendar year within 150% of the published program length, including on-time graduates, divided by the number of students available for graduation.
- "Graduates Available for Employment" means the number of graduates minus the number of graduates unavailable for employment.
- "Graduates Unavailable for Employment" means the graduates who, after graduation, die, become
  incarcerated, are called to active military duty, are international students that leave the United States or
  do not have a visa allowing employment in the United States, or are continuing their education in an
  accredited or bureau-approved postsecondary institution.
- "Graduates Employed in the Field" means graduates who beginning within six months after a student
  completes the applicable educational program are gainfully employed, whose employment has been
  reported, and for whom the institution has documented verification of employment. For occupations for
  which the state requires passing an examination, the six months period begins after the announcement of
  the examination results for the first examination available after a student completes an applicable
  educational program.
- "Placement Rate Employed in the Field" is calculated by dividing the number of graduates gainfully employed in the field by the number of graduates available for employment.
- "Number of Graduates Taking Exam" is the number of graduates who took the first available exam in the reported calendar year.
- "First Available Exam Date" is the date for the first available exam after a student completed a program.
- "Passage Rate" is calculated by dividing the number of graduates who passed the exam by the number of graduates who took the reported licensing exam.
- "Number Who Passed First Available Exam" is the number of graduates who took and passed the first available licensing exam after completing the program.
- "Salary" is as reported by graduate or graduate's employer.
- "No Salary Information Reported" is the number of graduates for whom, after making reasonable attempts, the school was not able to obtain salary information.





#### STUDENT'S RIGHT TO CANCEL

- 1. The student has the right to cancel and obtain a refund of charges paid (as described in the Refund Policy section) through attendance at the first class session, or by 11:59PST on the seventh (7th) day after enrollment, whichever is later.
- 2. "Enrollment" as stated in No. 1 above is defined as the execution of an enrollment agreement signed by all required parties.
- 3. To provide all students in the same class with equal time to cancel after beginning the educational program, the College extends the cancellation period and requires that students exercise the right to cancel by by 11:59PST on the seventh (7th) calendar day after their scheduled program start date.
- 4. Students may withdraw from the School at any time after the cancellation period and may receive a pro rata refund as described in the Refund Policy section.
- 5. Cancellation shall occur when the student provides notice of cancellation at the address of their respective campus. This can be communicated by mail, email or hand delivery.
- 6. A cancellation notice, if sent by mail, is effective when deposited in the mail properly addressed with proper postage.
- 7. A cancellation notice need not take any particular form and, however expressed, it is effective if it shows that the student no longer wishes to be bound by the Enrollment Agreement.
- 8. Upon cancellation, if the student has received Federal Student Financial Aid funds, the student is entitled to a refund of monies not paid from Federal Student Financial Aid program funds.





# School Performance Fact Sheet Calendar Years 2022 & 2023

**Educational Program:** Vocational Nursing Prerequisite Course **Program Length:** 1 month

## **On-Time Completion Rates (Graduation Rates)**

Includes data for the two calendar years prior to reporting.

Calendar Year	Number of Students Who Began the Program	Students Available for Graduation	Number of On- Time Graduates	On-Time Completion Rate
2022	519	519	453	87%
2023	474	474	406	86%

Student's Initials: Date:				
2023	474	474	406	86%
2022	519	519	453	8/%

\_\_\_\_\_

# Students Completing Within 150% of the Published Program Length

Calendar	Number of Students	Students Available	150% Graduates	150% Completion
Year	Who Began the Program	for Graduation		Rate
2022	519	519	148	29%
2023	474	474	5	1%

Student'	's Initials:	Date:	

Initial only after you have had sufficient time to read and understand the information.

Initial only after you have had sufficient time to read and understand the information.

## Job Placement Rates (includes data for the two calendar years prior to reporting)

Calendar Year	Number of Students Who Began the Program	Number of Graduates	Graduates Available for Employment	Graduates Employed in the Field	Placement Rate % Employed in the Field
2022	519	459	459	0	0
2023	474	406	406	0	0

As an avocational course required for admission to the Vocational Nursing program, this course does not lead to employment. The following information is available upon request from the Career Services Department or Campus Director: a list of the employment positions determined to be within this program's field of study, and used to calculate job placement rates.



# Gainfully Employed Categories (includes data for the two calendar years prior to reporting)

# **Part-Time vs. Full-Time Employment**

Calendar Year	Graduate Employed in the Field 20-29 Hours Per Week	Graduates Employed in the Field at Least 30 Hours Per Week	Total Graduates Employed in the Field
2022	0	0	0
2023	0	0	0

# **Single Position vs. Concurrent Aggregated Position**

Calendar Year	Graduates Employed in the Field in a Single Position	Graduates Employed in the Field in Concurrent Aggregated Positions	Total Graduates Employed in the Field
2022	0	0	0
2023	0	0	0

# **Self-Employed / Freelance Position**

Calendar Year	Graduates Employed who are Self Employed or Working Freelance	Total Graduates Employed in the Field
	or working freelance	n ieid
2022	0	0
2023	0	0

# **Institution Employment**

Calendar	Graduates Employed in the Field who are Employed by the	Total Graduates
Year	Institution, an Employer Owned by the Institution, or an	Employed in the
	Employer who Shares Ownership with the Institution	Field
2022	0	0
2023	0	0

Student's initials:	Date:	<del></del>
Initial only after you have	had sufficient time to rea	d and understand the information



# <u>License Examination Pass Rates (includes data for the two calendar year prior to reporting)</u>

Calendar Year	Number of Graduates in Calendar Year	Number of Graduates Taking Exam	Number Who Passed First Available Exam	Number Who Failed First Available Exam	Pass Rate
2022	**	**	**	**	**
2023	**	**	**	**	**

**	2022	**	**		**		**	**
tudent's Initials: Date:	2023	**	**		**		**	**
Arry and Wage Information (includes data for the two calendar years prior to report  Calendar Year Available for Employment Field \$25,000 \$30,000 \$35,000 \$40,000 Reported  2022 459 0 0 0 0 0 0 0 0  San avocational course required for admission to the Vocational Nursing program, this course does not lead imployment. A list of sources used to substantiate salary disclosures is available from the school. This information can be obtained upon request from the Career Services Department or Campus Director tudent's Initials: Date:  Date:  Cost of Education Program  Oral charges for the program for students completing on-time in 2022: \$1,703.00. dditional charges may be incurred if the program is not completed on-time.  Date:	*This progr	ram does not lead	d to employmer	nt requiring	g licensure.	•		
Arry and Wage Information (includes data for the two calendar years prior to report  Calendar Year Available for Employment Field \$25,000 \$30,000 \$35,000 \$40,000 Reported  2022 459 0 0 0 0 0 0 0 0  San avocational course required for admission to the Vocational Nursing program, this course does not lead imployment. A list of sources used to substantiate salary disclosures is available from the school. This information can be obtained upon request from the Career Services Department or Campus Director tudent's Initials: Date:  Date:  Cost of Education Program  Oral charges for the program for students completing on-time in 2022: \$1,703.00. dditional charges may be incurred if the program is not completed on-time.  Date:								
Calendar Year Britials: Date:  Calendar Year Britials: Britials: Britials: Date:  Calendar Year Britials: Date:  Calendar Year Britials: Date:  Calendar Year Britials: Date:  Calendar Available for Employed in	tudent's In	itials:	Date: _					
Calendar Year Britials: Date:  Calendar Year Britials: Britials: Britials: Date:  Calendar Year Britials: Date:  Calendar Year Britials: Date:  Calendar Year Britials: Date:  Calendar Available for Employed in	nitial only a	ofter you have ha	nd sufficient tim	e to read a	and unders	tand the i	nformation	1
Calendar Year Available for Employed in Field \$25,000 \$30,000 \$35,000 \$40,000 Reported \$2022 459 0 0 0 0 0 0 0 0 0 0 0 0 0 0 0 0 0 0 0	,	,						
Calendar Year Available for Employed in Field \$25,000 \$30,000 \$35,000 \$40,000 Reported \$2022 459 0 0 0 0 0 0 0 0 0 0 0 0 0 0 0 0 0 0 0								
Calendar Year Available for Employed in Field \$25,000 \$30,000 \$35,000 \$40,000 Reported \$2022 459 0 0 0 0 0 0 0 0 0 0 0 0 0 0 0 0 0 0 0	larv and \	Wage Informat	tion <i>(includes</i>	data for	the two	calendar	vears pri	or to reporti
Available for Employed in Field   \$25,000   \$30,000   \$35,000   \$40,000   Reported	,						1	
Employment   Field   \$25,000   \$30,000   \$40,000   Reported	Calendar			\$20,001	\$25,001	\$30,001	\$35,001	_
2022 459 0 0 0 0 0 0 0 0 0 0 0 0 0 0 0 0 0 0 0	Year			- 625 000	- 620.000	- 625 000	- 640.000	
474 0 0 0 0 0 0 0 0 0 0 0 0 0 0 0 0 0 0	2022						. ,	
s an avocational course required for admission to the Vocational Nursing program, this course does not lead imployment. A list of sources used to substantiate salary disclosures is available from the school. This information can be obtained upon request from the Career Services Department or Campus Director its littles.  Date:  Cost of Education Program  Otal charges for the program for students completing on-time in 2022: \$1,703.00. dditional charges may be incurred if the program is not completed on-time.  Otal charges for the program for students completing on-time in 2023: \$1,800.00. dditional charges may be incurred if the program is not completed on-time.  Otal charges may be incurred if the program is not completed on-time.  Otal charges may be incurred if the program is not completed on-time.					_	_		
mployment. A list of sources used to substantiate salary disclosures is available from the school. This iformation can be obtained upon request from the Career Services Department or Campus Director tudent's Initials: Date: initial only after you have had sufficient time to read and understand the information.  Cost of Education Program  Otal charges for the program for students completing on-time in 2022: \$1,703.00. dditional charges may be incurred if the program is not completed on-time.  Otal charges for the program for students completing on-time in 2023: \$1,800.00. dditional charges may be incurred if the program is not completed on-time.  Ludent's Initials: Date:				_	_	_	_	_
otal charges for the program for students completing on-time in 2022: \$1,703.00. dditional charges may be incurred if the program is not completed on-time.  otal charges for the program for students completing on-time in 2023: \$1,800.00. dditional charges may be incurred if the program is not completed on-time.  tudent's Initials: Date:			nd sufficient tim	e to read a	and unders		nformation	l <b>.</b>
dditional charges may be incurred if the program is not completed on-time.  otal charges for the program for students completing on-time in 2023: \$1,800.00.  dditional charges may be incurred if the program is not completed on-time.  tudent's Initials: Date:			Cost c	or Educat	ion Progr	<u>am</u>		
dditional charges may be incurred if the program is not completed on-time.  tudent's Initials: Date:	_							
tudent's Initials: Date:	_							
	additional Ci	naiges may be m	curred if the pro	281 aiii 13 110	or complete	ca on-unic	•	
sitial only after you have had sufficient time to read and understand the information	Student's In	itials:	Date: _					
	nitial only a	ofter you have he	nd sufficient tim	e to read :	and unders	tand the i	nformation	•





#### **Federal Student Loan Debt**

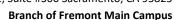
Calendar	Most recent three	The average amount	The percentage of	The percentage of
Year	year cohort default	of federal student	graduates in	enrolled students
	rate, as reported by	loan debt of	2022/2023 who	in 2022/2023
	the United State	2022/2023 graduates	took out federal	receiving federal
	Department of	who took out federal	student loans to	student loans to
	Education <sup>1</sup>	student loans at this	pay for this	pay for this
		institution	program	program
2022	0%	\$0	0%	0%
2023	0%	\$0	0%	0%

<sup>1</sup>The percentage of students who defaulted on their federal student loans is called the Cohort Default Rate (CDR). It shows the percentage of this school's students who were more than 270 days (9 months) behind on their federal student loans within three years of when the first payment was due. This is the most recent CDR reported by the U.S. Department of Education for the OPEID of this institution.

This fact sheet is filed with the Bureau for Private Postsecondary Education. Regardless of any information you may have relating to completion rates, placement rates, starting salaries, or license exam passage rates, this fact sheet contains the information as calculated pursuant to state law.

Any questions a student may have regarding this fact sheet that have not been satisfactorily answered by the institution may be directed to the Bureau for Private Postsecondary Education at 1747 N. Market Blvd. Ste 225 Sacramento, CA 95834 or P.O. Box 980818, West Sacramento, CA 95798-0818, www.bppe.ca.gov, toll-free phone number (888) 370-7589 or fax (916) 263-1897.

Student Name – Print					
Student Signature					
School Official					





## **Definitions:**

- "Number of Students Who Began the Program" means the number of students who began a program
  who were scheduled to complete the program within 100% of the published program length within the
  reporting calendar year and excludes all students who cancelled during the cancellation period.
- "Students Available for Graduation" is the number of students who began the program minus the number of students who have died, been incarcerated, or been called to active military duty.
- "Number of On-time Graduates" is the number of students who completed the program within 100% of the published program length within the reporting calendar year.
- "On-time Completion Rate" is the number of on-time graduates divided by the number of students available for graduation.
- "150% Graduates" is the number of students who completed the program within 150% of the program length (includes on-time graduates).
- "150% Completion Rate" is the number of students who completed the program in the reported calendar year within 150% of the published program length, including on-time graduates, divided by the number of students available for graduation.
- "Graduates Available for Employment" means the number of graduates minus the number of graduates unavailable for employment.
- "Graduates Unavailable for Employment" means the graduates who, after graduation, die, become
  incarcerated, are called to active military duty, are international students that leave the United States or
  do not have a visa allowing employment in the United States, or are continuing their education in an
  accredited or bureau-approved postsecondary institution.
- "Graduates Employed in the Field" means graduates who beginning within six months after a student
  completes the applicable educational program are gainfully employed, whose employment has been
  reported, and for whom the institution has documented verification of employment. For occupations for
  which the state requires passing an examination, the six months period begins after the announcement of
  the examination results for the first examination available after a student completes an applicable
  educational program.
- "Placement Rate Employed in the Field" is calculated by dividing the number of graduates gainfully employed in the field by the number of graduates available for employment.
- "Number of Graduates Taking Exam" is the number of graduates who took the first available exam in the reported calendar year.
- "First Available Exam Date" is the date for the first available exam after a student completed a program.
- "Passage Rate" is calculated by dividing the number of graduates who passed the exam by the number of graduates who took the reported licensing exam.
- "Number Who Passed First Available Exam" is the number of graduates who took and passed the first available licensing exam after completing the program.
- "Salary" is as reported by graduate or graduate's employer.
- "No Salary Information Reported" is the number of graduates for whom, after making reasonable attempts, the school was not able to obtain salary information.





#### STUDENT'S RIGHT TO CANCEL

- 1. The student has the right to cancel and obtain a refund of charges paid (as described in the Refund Policy section) through attendance at the first class session, or by 11:59PST on the seventh (7th) day after enrollment, whichever is later.
- 2. "Enrollment" as stated in No. 1 above is defined as the execution of an enrollment agreement signed by all required parties.
- 3. To provide all students in the same class with equal time to cancel after beginning the educational program, the College extends the cancellation period and requires that students exercise the right to cancel by by 11:59PST on the seventh (7th) calendar day after their scheduled program start date.
- 4. Students may withdraw from the School at any time after the cancellation period and may receive a pro rata refund as described in the Refund Policy section.
- 5. Cancellation shall occur when the student provides notice of cancellation at the address of their respective campus. This can be communicated by mail, email or hand delivery.
- 6. A cancellation notice, if sent by mail, is effective when deposited in the mail properly addressed with proper postage.
- 7. A cancellation notice need not take any particular form and, however expressed, it is effective if it shows that the student no longer wishes to be bound by the Enrollment Agreement.
- 8. Upon cancellation, if the student has received Federal Student Financial Aid funds, the student is entitled to a refund of monies not paid from Federal Student Financial Aid program funds.



# School Performance Fact Sheet Calendar Years 2022 & 2023

**Educational Program:** Bachelor of Science in Nursing **Program Lengths:** 36 months

This program is new, therefore the number of students who graduate, the number who gain employment, and the salaries earned after finishing the program are unknown at this time. Information regarding general salary and placement statistics may be available from government sources or from the institution but is not equivalent to actual performance data. Data for this program is expected to be available for reporting as of 12/1/2025.

## On-Time Completion Rates (Graduation Rates)

Includes data for the two calendar years prior to reporting.

Calendar	Number of Students	Students Available	Number of On-	On-Time
Year	Who Began the Program	for Graduation	Time Graduates	Completion Rate
2022	0	0	0	0
2023	0	0	0	0

Student's Initials:	Date:
Initial only after you have had suffici	ient time to read and understand the information.

# **Students Completing Within 150% of the Published Program Length**

Calendar	Number of Students	Students Available for Graduation	150% Graduates	150% Completion
Year 2022	Who Began the Program	O	0	Rate
	0	U	U	U
2023	0	0	0	0

Student	's initials:		Da	te:				
Initial only	, after yo	u have had	sufficient ti	me to read	and und	erstand th	ne informa	ation.

# Job Placement Rates (includes data for the two calendar years prior to reporting)

Calendar Year	Number of Students Who Began the Program	Number of Graduates	Graduates Available for Employment	Graduates Employed in the Field	Placement Rate % Employed in the Field
2022	0	0	0	0	0
2023	0	0	0	0	0

The following information is available upon request from the Career Services Department or Campus Director: a list of the employment positions determined to be within this program's field of study, and used to calculate job placement rates.



# Gainfully Employed Categories (includes data for the two calendar years prior to reporting)

## Part-Time vs. Full-Time Employment

Calendar Year	Graduate Employed in the Field 20-29 Hours Per Week	Graduates Employed in the Field at Least 30 Hours Per Week	Total Graduates Employed in the Field
2022	0	0	0
2023	0	0	0

## **Single Position vs. Concurrent Aggregated Position**

Calendar Year	Graduates Employed in the Field in a Single Position	Graduates Employed in the Field in Concurrent Aggregated Positions	Total Graduates Employed in the Field
2022	0	0	0
2023	0	0	0

## **Self-Employed / Freelance Position**

Calendar Year	Graduates Employed who are Self Employed or Working Freelance	Total Graduates Employed in the Field
2022	0	0
2023	0	0

# **Institution Employment**

Calendar	Graduates Employed in the Field who are Employed by the	Total Graduates
Year	Institution, an Employer Owned by the Institution, or an Employer who Shares Ownership with the Institution	Employed in the Field
2022	0	0
2023	0	0

Student's Initials:	Date:
Jiuuciii 5 iiiiliais.	Date.

Initial only after you have had sufficient time to read and understand the information



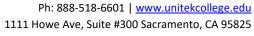
# License Examination Pass Rates (includes data for the two calendar year prior to reporting)

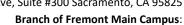
Calendar Year	Number of Graduates in Calendar Year	Number of Graduates Taking Exam	Number Who Passed First Available Exam	Number Who Failed First Available Exam	Pass Rate
2022	0	0	0	0	0
2023	0	0	0	0	0

Licensure examination passage data is not available from the state agency administering the examination. We are unable to collect data from 0 graduates.

Student's Initials: Date:  Initial only after you have had sufficient time to read and understand the information.							
initial only after you have had sufficient time to read and anderstand the information.							
ary and \	Nage Informat	tion (includes	data for	the two	calendar	years prid	or to reportin
		-					
	Graduates	Graduates	\$20,001	S35 001	S40 001	\$45,001	No Salary
Calendar	Graduates Available for	Graduates Employed in	\$20,001	\$35,001 -	\$40,001	\$45,001 -	No Salary Information
Calendar Year		Graduates Employed in Field	\$20,001	\$35,001 - \$40,000	\$40,001 - \$45,000	\$45,001 - \$50,000	•
	Available for	Employed in	-	-	-	-	Information
Year	Available for Employment	Employed in Field	\$25,000	\$40,000	\$45,000	\$50,000	Information Reported
Year 2022 2023	Available for Employment	Employed in Field 0 0	\$25,000 0 0	\$40,000 0 0	\$45,000 0 0	\$ <b>50,000</b> 0 0	Information Reported 0 0

Initial only after you have had sufficient time to read and understand the information.







# **Cost of Education Program**

Total charges for the program for students completing on-time in 2022: \$0.00. Additional charges may be incurred if the program is not completed on-time.

Total charges for the progra incurred if the program is n	•	_	\$0.00. Ad	dditional charge	s may be
Student's Initials:	Date:				
Initial only after you have	nad sufficient time to r	ead and understand t	he inform	ation.	



## **Federal Student Loan Debt**

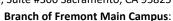
Calendar Years	Most recent three year cohort default rate, as reported by the United State Department of Education <sup>1</sup>	The average amount of federal student loan debt of 2021/2022 graduates who took out federal student loans at this institution	The percentage of graduates in 2021/2022 who took out federal student loans to pay for this program	The percentage of enrolled students in 2021/2022 receiving federal student loans to pay for this program
2022	0%	\$0	0%	0%
2023	0%	\$0	0%	0%

<sup>1</sup>The percentage of students who defaulted on their federal student loans is called the Cohort Default Rate (CDR). It shows the percentage of this school's students who were more than 270 days (9 months) behind on their federal student loans within three years of when the first payment was due. This is the most recent CDR reported by the U.S. Department of Education for the OPEID of this institution.

This fact sheet is filed with the Bureau for Private Postsecondary Education. Regardless of any information you may have relating to completion rates, placement rates, starting salaries, or license exam passage rates, this fact sheet contains the information as calculated pursuant to state law.

Any questions a student may have regarding this fact sheet that have not been satisfactorily answered by the institution may be directed to the Bureau for Private Postsecondary Education at 1747 N. Market Blvd. Ste 225 Sacramento, CA 95834 or P.O. Box 980818, West Sacramento, CA 95798-0818, www.bppe.ca.gov, toll-free phone number (888) 370-7589 or fax (916) 263-1897.

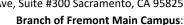
Student Name – Print		
Student Signature	Date	
School Official	 Date	<del></del>





## **Definitions:**

- "Number of Students Who Began the Program" means the number of students who began a program who were scheduled to complete the program within 100% of the published program length within the reporting calendar year and excludes all students who cancelled during the cancellation period.
- "Students Available for Graduation" is the number of students who began the program minus the number of students who have died, been incarcerated, or been called to active military duty.
- "Number of On-time Graduates" is the number of students who completed the program within 100% of the published program length within the reporting calendar year.
- "On-time Completion Rate" is the number of on-time graduates divided by the number of students available for graduation.
- "150% Graduates" is the number of students who completed the program within 150% of the program length (includes on-time graduates).
- "150% Completion Rate" is the number of students who completed the program in the reported calendar year within 150% of the published program length, including on-time graduates, divided by the number of students available for graduation.
- "Graduates Available for Employment" means the number of graduates minus the number of graduates unavailable for employment.
- "Graduates Unavailable for Employment" means the graduates who, after graduation, die, become incarcerated, are called to active military duty, are international students that leave the United States or do not have a visa allowing employment in the United States, or are continuing their education in an accredited or bureau-approved postsecondary institution.
- "Graduates Employed in the Field" means graduates who beginning within six months after a student completes the applicable educational program are gainfully employed, whose employment has been reported, and for whom the institution has documented verification of employment. For occupations for which the state requires passing an examination, the six months period begins after the announcement of the examination results for the first examination available after a student completes an applicable educational program.
- "Placement Rate Employed in the Field" is calculated by dividing the number of graduates gainfully employed in the field by the number of graduates available for employment.
- "Number of Graduates Taking Exam" is the number of graduates who took the first available exam in the reported calendar year.
- "First Available Exam Date" is the date for the first available exam after a student completed a program.
- "Passage Rate" is calculated by dividing the number of graduates who passed the exam by the number of graduates who took the reported licensing exam.
- "Number Who Passed First Available Exam" is the number of graduates who took and passed the first available licensing exam after completing the program.
- "Salary" is as reported by graduate or graduate's employer.
- "No Salary Information Reported" is the number of graduates for whom, after making reasonable attempts, the school was not able to obtain salary information.





#### STUDENT'S RIGHT TO CANCEL

- 1. The student has the right to cancel and obtain a refund of charges paid (as described in the Refund Policy section) through attendance at the first class session, or by 11:59PST on the seventh (7th) day after enrollment, whichever is later.
- 2. "Enrollment" as stated in No. 1 above is defined as the execution of an enrollment agreement signed by all required parties.
- 3. To provide all students in the same class with equal time to cancel after beginning the educational program, the College extends the cancellation period and requires that students exercise the right to cancel by by 11:59PST on the seventh (7th) calendar day after their scheduled program start date.
- 4. Students may withdraw from the School at any time after the cancellation period and may receive a pro rata refund as described in the Refund Policy section.
- 5. Cancellation shall occur when the student provides notice of cancellation at the address of their respective campus. This can be communicated by mail, email or hand delivery.
- 6. A cancellation notice, if sent by mail, is effective when deposited in the mail properly addressed with proper postage.
- 7. A cancellation notice need not take any particular form and however expressed, it is effective if it shows that the student no longer wishes to be bound by the Enrollment Agreement.
- 8. Upon cancellation, if the student has received Federal Student Financial Aid funds, the student is entitled to a refund of monies not paid from Federal Student Financial Aid program funds.



# School Performance Fact Sheet Calendar Years 2022 & 2023

**Educational Program:** Medical Assisting **Program Length:** 9 months

## **On-Time Completion Rates (Graduation Rates)**

Includes data for the two calendar years prior to reporting.

Calendar Year	Number of Students Who Began the Program	Students Available for Graduation	Number of On- Time Graduates	On-Time Completion Rate
2022	254	254	198	78%
2023	318	318	162	51%

Student's Initials:	Date:	

Initial only after you have had sufficient time to read and understand the information.

## Students Completing Within 150% of the Published Program Length

Calendar	Number of Students	Students Available	150% Graduates	150% Completion
Year	Who Began the Program	for Graduation		Rate
2022	254	254	214	84%
2023	318	318	182	57%

Student's Initials:	Date:	
Initial only after you have	had sufficient time to read	and understand the information.

# Job Placement Rates (includes data for the two calendar years prior to reporting)

Calendar Year	Number of Students Who Began the Program	Number of Graduates	Graduates Available for Employment	Graduates Employed in the Field	Placement Rate % Employed in the Field
2022	254	217	214	0	0%
2023	318	185	182	0	0%

The following information is available upon request from the Career Services Department or Campus Director: a list of the employment positions determined to be within this program's field of study, and used to calculate job placement rates.



## Gainfully Employed Categories (includes data for the two calendar years prior to reporting)

# Part-Time vs. Full-Time Employment

Calendar Year	Graduate Employed in the Field 20-29 Hours Per Week	Graduates Employed in the Field at Least 30 Hours Per Week	Total Graduates Employed in the Field
2022	0	0	0
2023	0	0	0

# **Single Position vs. Concurrent Aggregated Position**

Calendar Year	Graduates Employed in the Field in a Single Position	Graduates Employed in the Field in Concurrent Aggregated Positions	Total Graduates Employed in the Field
2022	0	0	0
2023	0	0	0

# **Self-Employed / Freelance Position**

Calendar Year	Graduates Employed who are Self Employed or Working Freelance	Total Graduates Employed in the Field
2022	0	0
2023	0	0

# **Institution Employment**

Calendar Year	Graduates Employed in the Field who are Employed by the Institution, an Employer Owned by the Institution, or an Employer who Shares Ownership with the Institution	Total Graduates Employed in the Field
2022	0	0
2023	0	0

Student's initials:	Date:	
Initial only after you have ha	ad sufficient time to read	and understand the information



## <u>License Examination Pass Rates (includes data for the two calendar year prior to reporting)</u>

Calendar Year	Number of Graduates in Calendar Year	Number of Graduates Taking Exam	Number Who Passed First Available Exam	Number Who Failed First Available Exam	Pass Rate
2022	**	**	**	**	**
2023	**	**	**	**	**

<sup>\*\*</sup>This program does not lead to employment requiring licensure. Student's Initials: Date: \_\_\_\_\_ Initial only after you have had sufficient time to read and understand the information. Salary and Wage Information (includes data for the two calendar years prior to reporting) **Graduates** Graduates \$25,001 \$30,001 \$35,001 **No Salary** Calendar Available for **Employed in** Information Year Field \$30,000 \$35.000 \$40,000 Reported **Employment** 2022 214 0 0 0 0 0 2023 182 0 0 0 0 0 A list of sources used to substantiate salary disclosures is available from the school. This information can be obtained upon request from the Career Services Department or Campus Director. Student's Initials: \_\_\_\_\_ Date: \_\_\_\_\_ Initial only after you have had sufficient time to read and understand the information. **Cost of Education Program** Total charges for the program for students completing on-time in 2022: \$14,403.00. Additional charges may be incurred if the program is not completed on-time. Total charges for the program for students completing on-time in 2023: \$14,377.00 Additional charges may be incurred if the program is not completed on-time. Student's Initials: Date: \_\_\_\_ Initial only after you have had sufficient time to read and understand the information.





## **Federal Student Loan Debt**


Calendar	Most recent three	The average amount	The percentage of	The percentage of
Year	year cohort default	of federal student loan	graduates in	enrolled students
	rate, as reported by	debt of 2022/2023	2022/2023 who took	in 2022/2023
	the United State	graduates who took	out federal student	receiving federal
	Department of	out federal student	loans to pay for this	student loans to
	Education <sup>1</sup>	loans at this institution	program	pay for this
				program
2022	0%	\$3,104	42%	40%
2023	0%	\$3,399	49%	37%

<sup>1</sup>The percentage of students who defaulted on their federal student loans is called the Cohort Default Rate (CDR). It shows the percentage of this school's students who were more than 270 days (9 months) behind on their federal student loans within three years of when the first payment was due. This is the most recent CDR reported by the U.S. Department of Education for the OPEID of this institution.

This fact sheet is filed with the Bureau for Private Postsecondary Education. Regardless of any information you may have relating to completion rates, placement rates, starting salaries, or license exam passage rates, this fact sheet contains the information as calculated pursuant to state law.

Any questions a student may have regarding this fact sheet that have not been satisfactorily answered by the institution may be directed to the Bureau for Private Postsecondary Education at 1747 N. Market Blvd. Ste 225 Sacramento, CA 95834 or P.O. Box 980818, West Sacramento, CA 95798-0818, www.bppe.ca.gov, toll-free phone number (888) 370-7589 or fax (916) 263-1897.

Student Name – Print	_	
Student Signature	 Date	
School Official	 Date	





## **Definitions:**

- "Number of Students Who Began the Program" means the number of students who began a program who were scheduled to complete the program within 100% of the published program length within the reporting calendar year and excludes all students who cancelled during the cancellation period.
- "Students Available for Graduation" is the number of students who began the program minus the number of students who have died, been incarcerated, or been called to active military duty.
- "Number of On-time Graduates" is the number of students who completed the program within 100% of the published program length within the reporting calendar year.
- "On-time Completion Rate" is the number of on-time graduates divided by the number of students available for graduation.
- "150% Graduates" is the number of students who completed the program within 150% of the program length (includes on-time graduates).
- "150% Completion Rate" is the number of students who completed the program in the reported calendar year within 150% of the published program length, including on-time graduates, divided by the number of students available for graduation.
- "Graduates Available for Employment" means the number of graduates minus the number of graduates unavailable for employment.
- "Graduates Unavailable for Employment" means the graduates who, after graduation, die, become
  incarcerated, are called to active military duty, are international students that leave the United States or
  do not have a visa allowing employment in the United States, or are continuing their education in an
  accredited or bureau-approved postsecondary institution.
- "Graduates Employed in the Field" means graduates who beginning within six months after a student
  completes the applicable educational program are gainfully employed, whose employment has been
  reported, and for whom the institution has documented verification of employment. For occupations for
  which the state requires passing an examination, the six months period begins after the announcement of
  the examination results for the first examination available after a student completes an applicable
  educational program.
- "Placement Rate Employed in the Field" is calculated by dividing the number of graduates gainfully employed in the field by the number of graduates available for employment.
- "Number of Graduates Taking Exam" is the number of graduates who took the first available exam in the reported calendar year.
- "First Available Exam Date" is the date for the first available exam after a student completed a program.
- "Passage Rate" is calculated by dividing the number of graduates who passed the exam by the number of graduates who took the reported licensing exam.
- "Number Who Passed First Available Exam" is the number of graduates who took and passed the first available licensing exam after completing the program.
- "Salary" is as reported by graduate or graduate's employer.
- "No Salary Information Reported" is the number of graduates for whom, after making reasonable attempts, the school was not able to obtain salary information.





#### STUDENT'S RIGHT TO CANCEL

- 1. The student has the right to cancel and obtain a refund of charges paid (as described in the Refund Policy section) through attendance at the first class session, or by 11:59PST on the seventh (7th) day after enrollment, whichever is later.
- 2. "Enrollment" as stated in No. 1 above is defined as the execution of an enrollment agreement signed by all required parties.
- 3. To provide all students in the same class with equal time to cancel after beginning the educational program, the College extends the cancellation period and requires that students exercise the right to cancel by by 11:59PST on the seventh (7th) calendar day after their scheduled program start date.
- 4. Students may withdraw from the School at any time after the cancellation period and may receive a pro rata refund as described in the Refund Policy section.
- 5. Cancellation shall occur when the student provides notice of cancellation at the address of their respective campus. This can be communicated by mail, email or hand delivery.
- 6. A cancellation notice, if sent by mail, is effective when deposited in the mail properly addressed with proper postage.
- 7. A cancellation notice need not take any particular form and, however expressed, it is effective if it shows that the student no longer wishes to be bound by the Enrollment Agreement.
- 8. Upon cancellation, if the student has received Federal Student Financial Aid funds, the student is entitled to a refund of monies not paid from Federal Student Financial Aid program funds.



# School Performance Fact Sheet Calendar Years 2022 & 2023

**Educational Program:** Vocational Nursing **Program Lengths:** 1620 Hours

# **On-Time Completion Rates (Graduation Rates)**

Includes data for the two calendar years prior to reporting.

Calendar Year	Number of Students Who Began the Program	Students Available for Graduation	Number of On- Time Graduates	On-Time Completion Rate
2022	327	327	238	73%
2023	311	311	239	77%

Student's Initials:	Date:	
Initial only after you have	had sufficient time to read a	nd understand the information.

# Students Completing Within 150% of the Published Program Length

Calendar	Number of Students	Students Available	150% Graduates	150% Completion
Year	Who Began the Program	for Graduation		Rate
2022	327	327	242	74%
2023	311	311	249	80%

Student's Initials:	Date:
Initial only after you have had suffici	ent time to read and understand the information.

# Job Placement Rates (includes data for the two calendar years prior to reporting)

Calendar Year	Number of Students Who Began the Program	Number of Graduates	Graduates Available for Employment	Graduates Employed in the Field	Placement Rate % Employed in the Field
2022	327	243	240	0	0%
2023	311	249	246	0	0%

The following information is available upon request from the Career Services Department or Campus Director: a list of the employment positions determined to be within this program's field of study, and used to calculate job placement rates.



# Gainfully Employed Categories (includes data for the two calendar years prior to reporting)

# Part-Time vs. Full-Time Employment

Calendar Year	Graduate Employed in the Field 20-29 Hours Per Week	Graduates Employed in the Field at Least 30 Hours Per Week	Total Graduates Employed in the Field
2022	0	0	0
2023	0	0	0

# **Single Position vs. Concurrent Aggregated Position**

Calendar Year	Graduates Employed in the Field in a Single Position	Graduates Employed in the Field in Concurrent Aggregated Positions	Total Graduates Employed in the Field
2022	0	0	0
2023	0	0	0

# **Self-Employed / Freelance Position**

Calendar Year	Graduates Employed who are Self Employed or Working Freelance	Total Graduates Employed in the Field
2022	0	0
2023	0	0

# **Institution Employment**

Calendar Year	Graduates Employed in the Field who are Employed by the Institution, an Employer Owned by the Institution, or an Employer who Shares Ownership with the Institution	Total Graduates Employed in the Field
2022	0	0
2023	0	0

Student's Initials	: Date:	
Initial only after	you have had sufficient time to read a	nd understand the information



# License Examination Pass Rates (includes data for the two calendar year prior to reporting)

Calendar Year	Number of Graduates in Calendar Year	Number of Graduates Taking Exam	Number Who Passed First Available Exam	Number Who Failed First Available Exam	Pass Rate
2022	243	209	183	26	88%
2023	249	237	223	14	94%

Licensure examination passage data is not available from the state agency administering the examination. We are unable to collect data from 34 graduates.

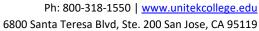
Student's Initials:	_ Date:	
Initial only after you have had	sufficient time to rea	d and understand the information.

# Salary and Wage Information (includes data for the two calendar years prior to reporting)

Calendar Year	Graduates Available for Employment	Graduates Employed in Field	\$30,001 - \$35,000	\$35,001 - \$40,000	\$45,001 - \$50,000	\$50,001 - \$55,000	No Salary Information Reported
2022	240	0	0	0	0	0	0
2023	246	0	0	0	0	0	0

A list of sources used to substantiate salary disclosures is available from the school. This information can be obtained upon request from the Career Services Department or Campus Director.

Student's Initials:	Date:	
Initial only after you have	had sufficient time to read	and understand the information







# **Cost of Education Program**

Total charges for the program for students completing on-tin Additional charges may be incurred if the program is not cor	. ,
Total charges for the program for students completing on-tin Additional charges may be incurred if the program is not cor	• •
Student's Initials: Date:	
Initial only after you have had sufficient time to read and u	nderstand the information.





## **Federal Student Loan Debt**


Calendar	Most recent three	The average amount	The percentage of	The percentage of
Year	year cohort default	of federal student loan	graduates in	enrolled students in
	rate, as reported by	debt of 2022/2023	2022/2023 who took	2022/2023 receiving
	the United State	graduates who took	out federal student	federal student
	Department of	out federal student	loans to pay for this	loans to pay for this
	Education <sup>1</sup>	loans at this institution	program	program
2022	0%	\$13,126	82%	77%
2023	0%	\$13,263	78%	74%

<sup>1</sup>The percentage of students who defaulted on their federal student loans is called the Cohort Default Rate (CDR). It shows the percentage of this school's students who were more than 270 days (9 months) behind on their federal student loans within three years of when the first payment was due. This is the most recent CDR reported by the U.S. Department of Education for the OPEID of this institution.

This fact sheet is filed with the Bureau for Private Postsecondary Education. Regardless of any information you may have relating to completion rates, placement rates, starting salaries, or license exam passage rates, this fact sheet contains the information as calculated pursuant to state law.

Any questions a student may have regarding this fact sheet that have not been satisfactorily answered by the institution may be directed to the Bureau for Private Postsecondary Education at 1747 N. Market Blvd. Ste 225 Sacramento, CA 95834 or P.O. Box 980818, West Sacramento, CA 95798-0818, www.bppe.ca.gov, toll-free phone number (888) 370-7589 or fax (916) 263-1897.

Student Name – Print	<del>_</del>
Student Signature	Date
School Official	





## **Definitions:**

- "Number of Students Who Began the Program" means the number of students who began a program who were scheduled to complete the program within 100% of the published program length within the reporting calendar year and excludes all students who cancelled during the cancellation period.
- "Students Available for Graduation" is the number of students who began the program minus the number of students who have died, been incarcerated, or been called to active military duty.
- "Number of On-time Graduates" is the number of students who completed the program within 100% of the published program length within the reporting calendar year.
- "On-time Completion Rate" is the number of on-time graduates divided by the number of students available for graduation.
- "150% Graduates" is the number of students who completed the program within 150% of the program length (includes on-time graduates).
- "150% Completion Rate" is the number of students who completed the program in the reported calendar year within 150% of the published program length, including on-time graduates, divided by the number of students available for graduation.
- "Graduates Available for Employment" means the number of graduates minus the number of graduates unavailable for employment.
- "Graduates Unavailable for Employment" means the graduates who, after graduation, die, become
  incarcerated, are called to active military duty, are international students that leave the United States or
  do not have a visa allowing employment in the United States, or are continuing their education in an
  accredited or bureau-approved postsecondary institution.
- "Graduates Employed in the Field" means graduates who beginning within six months after a student
  completes the applicable educational program are gainfully employed, whose employment has been
  reported, and for whom the institution has documented verification of employment. For occupations for
  which the state requires passing an examination, the six months period begins after the announcement of
  the examination results for the first examination available after a student completes an applicable
  educational program.
- "Placement Rate Employed in the Field" is calculated by dividing the number of graduates gainfully employed in the field by the number of graduates available for employment.
- "Number of Graduates Taking Exam" is the number of graduates who took the first available exam in the reported calendar year.
- "First Available Exam Date" is the date for the first available exam after a student completed a program.
- "Passage Rate" is calculated by dividing the number of graduates who passed the exam by the number of graduates who took the reported licensing exam.
- "Number Who Passed First Available Exam" is the number of graduates who took and passed the first available licensing exam after completing the program.
- "Salary" is as reported by graduate or graduate's employer.
- "No Salary Information Reported" is the number of graduates for whom, after making reasonable attempts, the school was not able to obtain salary information.



**Branch of Fremont Main Campus** 

## **STUDENT'S RIGHT TO CANCEL**

- 1. The student has the right to cancel and obtain a refund of charges paid (as described in the Refund Policy section) through attendance at the first class session, or by 11:59PST on the seventh (7th) day after enrollment, whichever is later.
- 2. "Enrollment" as stated in No. 1 above is defined as the execution of an enrollment agreement signed by all required parties.
- 3. To provide all students in the same class with equal time to cancel after beginning the educational program, the College extends the cancellation period and requires that students exercise the right to cancel by by 11:59PST on the seventh (7th) calendar day after their scheduled program start date.
- 4. Students may withdraw from the School at any time after the cancellation period and may receive a pro rata refund as described in the Refund Policy section.
- 5. Cancellation shall occur when the student provides notice of cancellation at the address of their respective campus. This can be communicated by mail, email or hand delivery.
- 6. A cancellation notice, if sent by mail, is effective when deposited in the mail properly addressed with proper postage.
- 7. A cancellation notice need not take any particular form and, however expressed, it is effective if it shows that the student no longer wishes to be bound by the Enrollment Agreement.
- 8. Upon cancellation, if the student has received Federal Student Financial Aid funds, the student is entitled to a refund of monies not paid from Federal Student Financial Aid program funds.



School Performance Fact Sheet Calendar Years 2022 & 2023

**Educational Program:** Vocational Nursing Prerequisite Course **Program Length:** 1 month

## **On-Time Completion Rates (Graduation Rates)**

Includes data for the two calendar years prior to reporting.

Calendar Year	Number of Students Who Began the Program	Students Available for Graduation	Number of On- Time Graduates	On-Time Completion Rate
2022	511	511	436	85%
2023	454	454	366	81%

Student's Initials:	Date:
Initial only after you have had suffici	ent time to read and understand the information.

## Students Completing Within 150% of the Published Program Length

Calendar	Number of Students	Students Available	150% Graduates	150% Completion
Year	Who Began the Program	for Graduation		Rate
2022	511	511	156	31%
2023	454	454	0	0%

Student's Initials:	Date:
Initial only after you have had suffici	ent time to read and understand the information.

# Job Placement Rates (includes data for the two calendar years prior to reporting)

Calendar Year	Number of Students Who Began the Program	Number of Graduates	Graduates Available for Employment	Graduates Employed in the Field	Placement Rate % Employed in the Field
2022	511	437	437	0	0
2023	454	366	366	0	0

As an avocational course required for admission to the Vocational Nursing program, this course does not lead to employment. The following information is available upon request from the Career Services Department or Campus Director: a list of the employment positions determined to be within this program's field of study, and used to calculate job placement rates.





# Gainfully Employed Categories (includes data for the two calendar years prior to reporting)

# **Part-Time vs. Full-Time Employment**

Calendar Year	Graduate Employed in the Field 20-29 Hours Per Week	Graduates Employed in the Field at Least 30 Hours Per Week	Total Graduates Employed in the Field
2022	0	0	0
2023	0	0	0

## **Single Position vs. Concurrent Aggregated Position**

Calendar Year	Graduates Employed in the Field in a Single Position	Graduates Employed in the Field in Concurrent Aggregated Positions	Total Graduates Employed in the Field
2022	0	0	0
2023	0	0	0

# **Self-Employed / Freelance Position**

Calendar	Graduates Employed who are Self Employed	Total Graduates Employed in the
Year	or Working Freelance	Field
2022	0	0
2023	0	0

# **Institution Employment**

Calendar Year	Graduates Employed in the Field who are Employed by the Institution, an Employer Owned by the Institution, or an Employer who Shares Ownership with the Institution	Total Graduates Employed in the Field
2022	0	0
2023	0	0

Student's Initials	: Date:	
Initial only after	you have had sufficient time to read and	understand the information



## License Examination Pass Rates (includes data for the two calendar year prior to reporting)

Calendar Year	Number of Graduates in Calendar Year	Number of Graduates Taking Exam	Number Who Passed First Available Exam	Number Who Failed First Available Exam	Pass Rate
2022	**	**	**	**	**
2023	**	**	**	**	**

<sup>\*\*</sup>This program does not lead to employment requiring licensure. Student's Initials: \_\_\_\_ Date: \_\_\_\_\_ Initial only after you have had sufficient time to read and understand the information. Salary and Wage Information (includes data for the two calendar years prior to reporting) Graduates Graduates \$20,001 \$25,001 \$30,001 \$35,001 No Salary Calendar Available for Information **Employed** in Year \$35,000 **Employment** Field \$25,000 \$30,000 \$40,000 Reported 2022 437 0 0 0 0 0 2023 366 0 0 0 0 0 0 As an avocational course required for admission to the Vocational Nursing program, this course does not lead to employment A list of sources used to substantiate salary disclosures is available from the school. This information can be obtained upon request from the Career Services Department or Campus Director. Student's Initials: \_\_\_\_\_ Date: \_\_\_\_\_ Initial only after you have had sufficient time to read and understand the information. **Cost of Education Program** Total charges for the program for students completing on-time in 2022: \$1,703.00. Additional charges may be incurred if the program is not completed on-time. Total charges for the program for students completing on-time in 2023: \$1,800.00. Additional charges may be incurred if the program is not completed on-time. Student's Initials: Date: \_\_\_\_ Initial only after you have had sufficient time to read and understand the information.



**Unitek**COLLEGE

## **Federal Student Loan Debt**


Calendar	Most recent three	The average amount	The percentage of	The percentage of
Year	year cohort default	of federal student loan	graduates in	enrolled students in
	rate, as reported by	debt of 2022/2023	2022/2023 who took	2022/2023 receiving
	the United State	graduates who took	out federal student	federal student
	Department of	out federal student	loans to pay for this	loans to pay for this
	Education <sup>1</sup>	loans at this institution	program	program
2022	0%	\$0	0%	0%
2023	0%	\$0	0%	0%

<sup>1</sup>The percentage of students who defaulted on their federal student loans is called the Cohort Default Rate (CDR). It shows the percentage of this school's students who were more than 270 days (9 months) behind on their federal student loans within three years of when the first payment was due. This is the most recent CDR reported by the U.S. Department of Education for the OPEID of this institution.

This fact sheet is filed with the Bureau for Private Postsecondary Education. Regardless of any information you may have relating to completion rates, placement rates, starting salaries, or license exam passage rates, this fact sheet contains the information as calculated pursuant to state law.

Any questions a student may have regarding this fact sheet that have not been satisfactorily answered by the institution may be directed to the Bureau for Private Postsecondary Education at 1747 N. Market Blvd. Ste 225 Sacramento, CA 95834 or P.O. Box 980818, West Sacramento, CA 95798-0818, www.bppe.ca.gov, toll-free phone number (888) 370-7589 or fax (916) 263-1897.

Student Name – Print		
Student Signature	Date	
School Official	Date	





## **Definitions:**

- "Number of Students Who Began the Program" means the number of students who began a program who were scheduled to complete the program within 100% of the published program length within the reporting calendar year and excludes all students who cancelled during the cancellation period.
- "Students Available for Graduation" is the number of students who began the program minus the number of students who have died, been incarcerated, or been called to active military duty.
- "Number of On-time Graduates" is the number of students who completed the program within 100% of the published program length within the reporting calendar year.
- "On-time Completion Rate" is the number of on-time graduates divided by the number of students available for graduation.
- "150% Graduates" is the number of students who completed the program within 150% of the program length (includes on-time graduates).
- "150% Completion Rate" is the number of students who completed the program in the reported calendar year within 150% of the published program length, including on-time graduates, divided by the number of students available for graduation.
- "Graduates Available for Employment" means the number of graduates minus the number of graduates unavailable for employment.
- "Graduates Unavailable for Employment" means the graduates who, after graduation, die, become
  incarcerated, are called to active military duty, are international students that leave the United States or
  do not have a visa allowing employment in the United States, or are continuing their education in an
  accredited or bureau-approved postsecondary institution.
- "Graduates Employed in the Field" means graduates who beginning within six months after a student
  completes the applicable educational program are gainfully employed, whose employment has been
  reported, and for whom the institution has documented verification of employment. For occupations for
  which the state requires passing an examination, the six months period begins after the announcement of
  the examination results for the first examination available after a student completes an applicable
  educational program.
- "Placement Rate Employed in the Field" is calculated by dividing the number of graduates gainfully employed in the field by the number of graduates available for employment.
- "Number of Graduates Taking Exam" is the number of graduates who took the first available exam in the reported calendar year.
- "First Available Exam Date" is the date for the first available exam after a student completed a program.
- "Passage Rate" is calculated by dividing the number of graduates who passed the exam by the number of graduates who took the reported licensing exam.
- "Number Who Passed First Available Exam" is the number of graduates who took and passed the first available licensing exam after completing the program.
- "Salary" is as reported by graduate or graduate's employer.
- "No Salary Information Reported" is the number of graduates for whom, after making reasonable attempts, the school was not able to obtain salary information.





#### STUDENT'S RIGHT TO CANCEL

- 1. The student has the right to cancel and obtain a refund of charges paid (as described in the Refund Policy section) through attendance at the first class session, or by 11:59PST on the seventh (7th) day after enrollment, whichever is later.
- 2. "Enrollment" as stated in No. 1 above is defined as the execution of an enrollment agreement signed by all required parties.
- 3. To provide all students in the same class with equal time to cancel after beginning the educational program, the College extends the cancellation period and requires that students exercise the right to cancel by by 11:59PST on the seventh (7th) calendar day after their scheduled program start date.
- 4. Students may withdraw from the School at any time after the cancellation period and may receive a pro rata refund as described in the Refund Policy section.
- 5. Cancellation shall occur when the student provides notice of cancellation at the address of their respective campus. This can be communicated by mail, email or hand delivery.
- 6. A cancellation notice, if sent by mail, is effective when deposited in the mail properly addressed with proper postage.
- 7. A cancellation notice need not take any particular form and, however expressed, it is effective if it shows that the student no longer wishes to be bound by the Enrollment Agreement.
- 8. Upon cancellation, if the student has received Federal Student Financial Aid funds, the student is entitled to a refund of monies not paid from Federal Student Financial Aid program funds.



# EMPLOYMENT REPORTING TO THE BUREAU FOR PRIVATE POSTSECONDARY EDUCATION (BPPE)

Unitek College's California campuses are licensed to operate by the California Bureau for Private Postsecondary Education (BPPE). As a licensed institution, Unitek College is required to report performance outcomes on School Performance Fact Sheets (SPFS), which are updated annually. The SPFS is provided to every enrolling student to review and acknowledge.

The College has aligned its graduate employment tracking methods with the criteria required by its institutional accreditor. Since these methods conflict with the criteria specified by BPPE, the College has opted to report zero graduates employed in the field on the SPFS.

For the College's current graduate employment rates as reported annually to the Accrediting Commission for Career Schools and Colleges (ACCSC), please refer to the College website at:

https://www.unitekcollege.edu/	isclosures/accsc-disclosures/					
Acknowledgment: I have read and understand the information provided in this Disclosure Form regarding the College's decision to report zero graduates employed in the field on the SPFS.						
Applicant:						
Printed Name:	Signature:					
Date:						